

U.S. Department of Treasury

Community Development Financial Institutions Fund

Allocatee (CDE) Transaction Level Report Data Point Guidance for AMIS

(December 2022)

Table of Contents

Getting Started	3		
Certifying TLRs	15		
What's New in the NMTC Allocatee TLR Guidance?	22		
Generating NMTC Reports	25		
Understanding the Data Point Boxes	27		
CDE Transaction Level Report – Data Point Guidance			
Notes-Investments	31		
TLR Projects Tab	59		
TLR Address	106		
Loan Source and Disbursements	120		

Getting Started

Transaction Level Reports are now in the CDFI Fund's Awards Management Information System (AMIS). For an overview of the data field changes made, review the "CIIS to AMIS Crosswalk NMTC TLR" guide.

AMIS provides two ways users can create their Transaction Level Report (TLR):

- Manual entry of your Transaction Level Report (TLR) through the AMIS User Interface (UI)
- Upload of multiple TLR records through either a CSV file template or an XML schema

Manual Entry

To manually begin your Transaction Level Report (TLR), log into AMIS and click on the TLR Projects tab located in the "More" dropdown.

CDFI FUND					٩		_	📮 🙎 AAT Test Org 10 AR
Home	Organizations	Allocations	Contacts	Service Areas	Service Requests	Awards	Reporting Sch	edule More A
Recent Item	s		My Tasks					CMF Performance Report
AAT Test Org 10 A	R		Today	•				Closeout Reports Multi-CDE Projects
AAT Test Org 10			Completed	Date		Status	Subje	TLR Notes
TLRP-1408088			Calendar					TLR Projects
AAT Test Org 10 A	R's CDFI_TLR_c file - Org	001t000000AtVcgAAF			eptember 18, 202	1 < > 1	oday C t	Loan Source and Disburs
			GMT-4 SU	N 12 MON 13 TUE :	14 WED 15 THU 16	FRI 17 SAT 18	SEPTE	
Custom Link	S		sa prov				Sun Mon Tu	

Once on the TLR Projects Tab, click the "New" button.

Home	Organizations	Allocations	Contacts	Service Areas	Service Requests	Awards	Reporting Schedule	More 🗸
TLR Projec	tly Viewed 🔻 👎							New
0 items • Updated a	few seconds ago				Q Search this list		\$\$ ▼ III ▼ C ⁴ 🖋 🕼	Y
AMIS	Project ID						~	

Enter the name of your organization in the "Organization" field and click "Next" to go to the TLR Project detail page to fill out the information based on the Data Points listed in the guide. You can click the search icon to search the list of organizations you are permitted to access.

CDFI FUND						٩			AAT Test Org 10 AR
Home	Organizations	Allocations	Contacts	Service Area	IS	Service Requests	Awards	Reporting Schedule	More 🗸
				🗢 Search ~ lightn	ingCommunit	y2 - Google C —			
TLR Projec	t Edit		Next Cancel		lfifund.cs32.	force.com/lightnin	gcommu Q		
Please selec	t an Organization			Lookup					
	Organization	AAT Test Org 10	<u> </u>	AAT Test Org 10 You can use "*" as a wild	Go!	characters to improve your se	arch results.		
			Next Cancel						
				< <u>Clear Search Results</u> Search Results	ì				
				Organization Name	EIN/TIN	CDFI Control Number	Control Number		
				AAT Test Org 10	00-0000072	131CE011710			

Once you have completed and saved your TLR Project record, click on the TLR Notes Tab located in the "More" dropdown.

CDFI FUND					Q			🐥 🔄 AAT Test Org 10 AR
Home	Organizations	Allocations	Contacts	Service Areas	Service Requests	Awards	Reporting Sch	edule More A
Recent Item	IS		My Tasks					CMF Performance Report
AAT Test Org 10 A	AR							Closeout Reports
			Today	•				Multi-CDE Projects
AAT Test Org 10			Completed	Date		Status	Subje	TLR Notes
TLRP-1408088								TLR Projects
			Calendar Septe	mber 12, 2021-S	eptember 18, 2021	< > To	day C' E	Loan Source and Disburs
Custom Link	(S		GMT-4 SUN	12 MON 13 TUE 1	4 WED 15 THU 16	FRI 17 SAT 18	SEPTE	CDFITLR
Access to Addition	nal Organizations					^	Sun Mon Tu	Consumer Loans/Investm

Click the "New" button. Fill out the information based on the Data Points listed in the guide.

CDFI FUND					٩			AT Test Org 10 AR
Home	Organizations	Allocations	Contacts	Service Areas	Service Requests	Awards	Reporting Schedule	More 🗸
TLR Notes Recent	ly Viewed 👻 👎							New
0 items • Updated a	few seconds ago				Q	Search this list	\$\$ • E	/ C T
4	MIS Notes ID	✓ Project Number	✓ Originat	or Transaction ID 🛛 🗸 Ori	ginal Loan/Investment 🗸	Date Originated	✓ Loan Status	~

Once you have finished filling out and saving your TLR Note record, scroll down the page to the Loan Source and Disbursements related list (located on the TLR Note record – Related Tab). Click the "New" button. Fill out the information based on the Data Points listed in the guide.

U TLR Note TLRN-00034765	Edit	Delete	Printable View
Detail Related			
Loan Source and Disbursements (0)			New

Once you have completed and saved your Loan Source record, click on the TLR Projects Tab again, click on the new record you created and then click on the "New Address" button. Fill out the information based on the Data Points listed in the guide.

CDFI FUND	ĸ				Q		•	AAT Test Org 1 AR
Home	Organizations	Allocations	Contacts	Service Areas	Service Requests	Awards	Reporting Schedule	More 🗸
	roject P-00015154 elated					Printable View	Delete Select Mult	-CDE Project
✓ Transact	ion Mandatory Info.							
Project Number	0			AA	ganization 1 AT Test Org 1			

CSV File Upload

To create multiple TLR records at one time, AMIS allows users to upload CSV files to load via a file import graphic interface. Click on the "TLR Import/Export/Certify" tab in the menu bar to get started.

Note: Please use the "General" cell formatting for CSV file uploads.

Note: Since templates change from time to time, it is always best practice to download new templates before beginning a file upload process.

CDFI FUND					Q			📮 💽 AAT Test Org 1 AR
Home	Organizations	Allocations	Contacts	Service Areas	Service Requests	Awards	Reporting Sch	nedule More A
Recent Item	IS		My Tasks					CMF Performance Report
TLRP-00015154								Closeout Reports
			Today	▼				Multi-CDE Projects
TLRN-00034765			Completed	Date		Status	Subje	TLR Notes
AAT Test Org 1 A	R							TLR Projects
			Calend Sept	ar tember 12, 2021-Se	eptember 18, 2021	< > T	oday Cł	Loan Source and Disburs
Custom Linl	٢s		GMT-4 S	UN 12 MON 13 TUE 1	4 WED 15 THU 16	FRI 17 SAT 18	SEPTI	CDFITLR
Access to Additio	nal Organizations							Consumer Loans/Investm
	nai Organizacions		3pm				29 30 3	TLR import/Export/Certif

Use the "Organization Name" field to enter the organization's name to create the TLR records. Click the search icon to see a list of the organizations to which you are associated.

CDFI FUN						٩			÷	AAT Test Org 1 AR
Home	Organizations	Allocations	Contacts	Service Area	IS	Service Requests	Awards	Repo	rting Schedule	More 🗸
				🗭 Search ~ lightning	Community2	- Google Chrome	- 🗆	×		
TLR Imp	oort/Export/Certify		Next	🔒 full01-mycdfifu	und.cs32.for	ce.com/lightningc		Q,		
Please se	elect an Organization			🔍 Lookup						
	Organization Name	AAT Test Org 1	<u></u>	AAT Test Org 1	Go!					
			Next	You can use "*" as a wildcard	next to other char	acters to improve your searc	h results.			
				< <u>Clear Search Results</u> Search Results						
				Organization Name	EIN/TIN	CDFI Control Number	r Control Number			
				AAT Test Org 1	12-9953452	131CE011835				

Click the "New_NMTC_TLR_Project.CSV" link to download the template.

TLR Data Export Template	
NMTC CSV	
New_NMTC_TLR_Project_August_2020.csv	Update_NMTC_TLR_Project.csv
New_NMTC_TLR_Note_August_2020.csv	Update_NMTC_TLR_Note.csv
New_NMTC_TLR_Address_August_2020.csv	
New_NMTC_Loan_Source_and Disburements_August_2020.csv	

Open the CSV file and take a moment to review what each row represents:

- Row 1 = Field label
- Row 2 = Field type
- Row 3 = Options to choose from when filling out the cells, if applicable.
- Row 4 = Help Text

	Α	В	C
1	Label	Project Number	QLICI Type
2	Туре	STRING	PICKLIST
3	Options		CDE; QALICB
4	Help Text		Choose one of the pre-defined values and report whether the QLICI is an investment in another CDE or a QALICB.
5			

Use row 5 and on in the CSV file to fill out your answers for the labels (fields) in row 1.

	А	В	C
1	Label	Project Number	QLICI Type
2	Туре	STRING	PICKLIST
3	Options		CDE; QALICB
4	Help Text		Choose one of the pre-defined values and report whether the QLICI is an investment in another CDE or a QALICB.
5			
6			

Use the Help Text on the CSV sheet in row 4 as needed to fill out your data.

	А	В	C
1	Label	Project Number	QLICI Type
2	Туре	STRING	PICKLIST
3	Options		CDE; QALICB
4	Help Text		Choose one of the pre-defined values and report whether the QLICI is an investment in another CDE or a QALICB.
5			
6			

After you save the file, return to the AMIS portal and click the "Import New TLR Project" Link.

TLR Data Import Links	
NMTC CSV	
Import New NMTC TLR Project	Import NMTC TLR Project Update
Import New NMTC TLR Note	Import NMTC TLR Note Update
Import New NMTC TLR Address	
Import New NMTC Loan Source and Disbursement	

Click on "Add Files" and select the document to be uploaded.



The upload document must be formatted in Microsoft Excel Comma Separated Values File (.csv). If the wrong file is selected in error, click on "Cancel Upload."

TLR Project File Upload	_	
File Upload Instructions.		X
📑 Add files 📑 Start upload]	
NMTC Test.csv	4.52 KB	Lancel

1. Once the correctly formatted document is selected, click on "Start Upload"

TLR Project File Upload		
File Upload Instructions.		
B Add files Start upload Cancel upload		Ţ
NMTC Test.csv	4.52 KB	Start Cancel

2. If the uploaded file is in the wrong format or uses an outdated template, AMIS will automatically generate an error message and provide the user with the correct template. Click on "Download Template," transfer TLR data on to the new template and resume the upload process.

File Upload Instructions. Add files Start upload (Cancel upload) Cancel upload)) Cancel upload)) Cancel upload)))		
NMTC Test.csv	4.50 KB	Start Cancel
Error: File format is invalid. Please ensure	e your file matches the	template. Download Template

3. The correct template can also be found by navigating to Import/Export/Certify tab and clicking on "New_NMTC_TLR_Project_August_2020.csv."

TLR Data Export Template	
NMTC CSV	
New_NMTC_TLR_Project_August_2020.csv	Update_NMTC_TLR_Project.csv
New_NMTC_TLR_Note_August_2020.csv	Update_NMTC_TLR_Note.csv
New_NMTC_TLR_Address_August_2020.csv	
New_NMTC_Loan_Source_and Disburements_August_2020.csv	

4. To cancel an upload mid-progress, click on "Cancel Upload." This will delete any document already selected. To start a new upload, click on "Add Files," select the correct upload document and click "Start Upload."

File Upload Instructions Add files		
NMTC Test.csv	4.52 KB	📥 Start 🔒 🚹 Cancel

Once the document is uploaded into the AMIS, the user will see a list of errors found in uploaded data. The number of error messages will be displayed along with the Error Message, Error Row and Field name where the error was found.

Clear Ro	Clear Rows				
Errors (6	Errors (6 errors / 6 total) + Do				
Error Row	Unique Id	Error Message	Field	Actions	
5	I	Project Number is a required field		B Update Field	
				Z Remove Row	
6	I	Project Number is a required field		関 Update Field	
				Ø Remove Row	
7		Project Number is a required field		B Update Field	
L				Remove Row	

5. Users can update incorrect data on the page by entering the correct data and then clicking "Update Field." If AMIS accepts the new entry, the error will go away. If the newly entered data is still incorrect, AMIS will not save the row and the error will remain on the screen.

Clear F	Clear Rows			
Errors	(6 errors / 6 t	otal) +		Download Errors
Error Row	Unique Id	Error Message	Field	Actions
5		Project Number is a required field		B Update Field
				Ø Remove Row
6		Project Number is a required field		B Update Field
				Remove Row
7		Project Number is a required field		関 Update Field
				Remove Row

Note: If you receive an error on the Project Number field that indicates that the Project Number already exists, please contact the AMIS Help Desk at <u>AMIS@cdfi.treas.gov</u> for help.

6. If the user decides not to upload a specific row, the row may be removed by clicking the red "Remove Row" button. If the user decides not to upload any of the rows, all rows may be removed by clicking "Clear Rows."

Clear R	ows	Error Message Field Actions		
Errors (6 errors / 6 to	otal) +		Download Errors
Error Row	Unique Id	Error Message	Field	Actions
5	F	Project Number is a required field		B Update Field
				Remove Row
6	F	Project Number is a required field		B, Update Field
				Remove Row
7	F	Project Number is a required field		B Update Field
				Remove Row

7. Alternatively, users can fix errors in their upload data by clicking "Download Errors" and downloading a file containing uploaded data and corresponding error message. The error file can be used to make changes in the original upload file.

Clear R	OWS			
Errors (6 errors / 6 to	Download Errors		
Error Row	Unique Id	Error Message	Field	Actions
5	F	Project Number is a required field		B Update Field
				O Remove Row
6	F	Project Number is a required field		B Update Field
				Ø Remove Row
7	F	Project Number is a required field		💐 Update Field
				Remove Row

8. Once all the incorrect entries have been fixed and the data is uploaded again, users will see a message indicating that no errors were found. To view a file containing all the data that will be successfully uploaded into AMIS, users can click on "Download Submission Preview."

TLR Project File Upload	ł	
File Upload Instructions.		
a Add files Start upload Cancel upload		
NMTC Test.csv	4.52 KB	Lancel
No Errors Found on 0 records	/	
Download Submission Preview		

9. To submit the finalized data, click "Submit."

	TLR Project File Up	oload						
	File Upload Instructions.							
	Add files Estart upload							
	NMTC Test.csv	4.52 KB	Start Cancel					
*	No Errors Found on 0 record	S						
	Download Submission Preview							

XML File Upload

To create multiple TLR records at one time, AMIS allows users to upload files using an XML schema. To get started click on the "TLR Import/Export/Certify" tab located in the "More" dropdown.

CDFI FUN	Dx								۵	l.					.	AAT Test Or	rg 1 AR
Home	Organizations	Allocations	Contacts	Service A	reas	Service	Requests	Aw	ards	Reporting	Schedule	C	/F Perfo	ormand	e Report	Moi	re 🔨
Recent I	ems			My Tasks											Closeout	Reports	
AAT Test Org	1														Multi-CD	E Projects	
An itst ofg	. 1			Today		•									TLR Note	s	
AAT Test Org	1 AR			Completed			Date			Status			Su	ubject	TLR Proje	ects	
TLRP-00015	154														Loan Sou	rce and Disbu	ırs
				Calen Sep		r 12, 202	1-Septei	mber 18,	2021		< >		C		CDFITLE		
TLRN-00034	/65			GMT-4	SUN 12	MON 13	TUE 14	WED 15	THU 16	FRI 17	SAT 18					r Loans/Inves	stm
					001112						0/11/10	_ 1		SEPTE		rt/Export/Ce	rtif
Custom	Links			3pm								 Sui 	n Mor	n Tue	e vved	Thu Fri	Sat
Access to Ad	ditional Organizations														1	2 3	4

Use the "Organization Name" field to enter the name of the organization for which you are submitting TLR records. You may also select the Organization Name from a list by clicking on the search icon next to the "Organization Name" field and choosing from a list of organizations you are permitted to access.

CDFI FUNI	ar an					۹		
Home	Organizations	Allocations	Contacts		ervice Requests	Awards	Reporting Schedule	CMF Performance Report
				Search ~ lightni	ingCommunity2	- Google Chrome	- 🗆 ×	
TLR Imp	ort/Export/Certify		Next	🔒 full01-mycd	lfifund.cs32.fo	rce.com/lightning	community2/ ପ୍	
Please se	elect an Organization			🔍 Lookup				
	Organization Na	AAT Test Org 1	<u>م</u>	AAT Test Org 1 You can use "*" as a wildca	Go! ard next to other charact	ters to improve your search res	ults.	
			Next					
				< <u>Clear Search Results</u> Search Results				
				Organization Name	EIN/TIN	CDFI Control Number	Control Number	
				AAT Test Org 1	12-9953452	131CE011835		

Click the "NMTC_TLR_Xml_Schema.xsd" link to download the XML Schema to use when generating an XML file. XML attribute names contain no spaces, but are otherwise identical to the corresponding data guidance field name.

NMTC & CDFI XML	
NMTC_TLR_Xml_Schema.xsd	CDFI_TLR_Xml_Schema.xsd
	Consumer_Loans_Investments_Originated.xsd

To submit updates to existing projects, click the "Update_NMTC_TLR_Data.xml" link to download an XML file of current project data already in AMIS. The update template will contain a list of existing TLR Projects that are within the 7-year update window along with their annually updatable fields. Please note that only fields marked as "Annual Update Required" in the Allocatee TLR Data Point Guidance document, are required or allowed to be updated.

_		
	NMTC & CDFI XML	
I	NMTC_TLR_Xml_Schema.xsd	CDFI_TLR_Xml_Schema.xsd
I		Consumer_Loans_Investments_Originated.xsd
I	NMTC Update XML	
	Update_NMTC_TLR_Data.xml	

After you fill out and save the file, back on the AMIS portal, click the "Import_XML_NMTC_TLR" link.

1	NMTC & CDFI XML	
I	Import XML NMTC TLR	Import XML CDFI TLR
I		Import XML Consumer Loans/Investments Originated

Click on "Add Files" and select the document to be uploaded.



The upload document must be formatted in Extensible Markup Language (.xml). If the wrong file is selected in error, click on "Cancel Upload."

Start Cancel

1. Once the correctly formatted document is selected, click on "Start Upload"

TLR Project File Upload								
File Upload Instructions.								
🖪 Add files 📄 📩 Start upload 🚺 🚹 Cancel upload								
180814-1157AM-TMOCIIS (2).xml	353.59 KB	Start Cancel						

2. If the uploaded file is in the wrong format or uses an outdated template, AMIS will automatically generate an error message and provide the user with the correct template. Click on "Download Template," transfer TLR data on to the new template and resume the upload process.

	TLR Project File Upload			
	File Upload Instructions.			
	🐘 Add files 📃 🚉 Start upload 🔄 Cancel upload			
	180814-1157AM-TMOCIIS (2).xml 353.59 KB			
	Error: File format is invalid. Please ensure your file matches the template. Download Template			
ļ	LITOI. File Ionnal is invalid. Flease ensure your nie matches the template. Download remplate	ų., .		

3. The correct template can also be found by navigating to Import/Export/Certify tab and clicking on "New NMTC TLR XML Schema.xsd."

NMTC & CDFI XML	
NMTC TLR Xml Schema.xsd	CDFI TLR Xml Schema.xsd
	Consumer Loans Investments Originated.xsd

4. Follow the steps 4 through 10 outlined above in the CSV File Upload section.

TLR Project File Upload							
File Upload Instructions.							
180814-1157AM-TMOCIIS (2).xml	353.59 KB	Start Cancel					

Certifying TLRs

To certify your TLRs, navigate to the "TLR Import/Export/Certify" tab and enter the name of your organization. The earliest Fiscal Year available for certification will be displayed next to the Certification buttons.

Starting August 2020, users have the option to certify data when the data is available -- prior to the reporting due date -- by using the "Interim Certification" button. Once all TLR records for a fiscal year are Interim Certified, users are required to close out the certification window for that fiscal by using the "Final Certification" button.

Interim Certification

To certify records as you go throughout the fiscal year, use the "Interim Certification" button. Users can continue to add records after Interim Certification.

Home	Organizations	Allocations	Contacts	Service Areas	Service Requests
Organizatio	n				
Organizatior	Name: AAT Test Org 1 Char	nge Organization			
Interim Certif	fication Final Certification Fi	iscal Year to Certify-NMTC:			
Certify CDFI	TLR Fiscal Year to Certify-CE	DFI:			

Please Note:

- Each TLR Project must have an active Note to be considered for Interim Certification.
- Each TLR Project must have at least one Address to be considered for Interim Certification
- Each TLR Note must have at least one Loan Source and Disbursement.

If a Project or Note record is missing any of these requirements, AMIS will not certify the records.

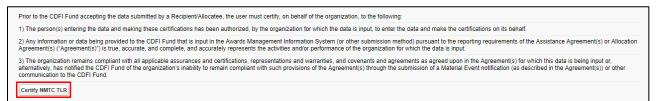
Upon clicking the "Interim Certification" button, AMIS pulls all the records that meet the prescribed criteria and runs a final check on the data to ensure that all records meet the data validation rules.

The system counts the following:

- The number of records that have been Interim Certified for that reporting period;
- The number of records that have been submitted but not Interim Certified;
- The number of records that have been submitted but did not pass the validation check (records with errors); and
- The number of records that will be Interim Certified if the user decides to proceed with certification (records without errors).

You have already certified 45 records for reporting period 2019
You have 0 TLR Projects, 0 TLR Addresses, 0 TLR Notes and 0 TLR Loan Source and Disbursements that are yet to be certified. 0 of your records have errors.
Are you ready to certify the 0 records without errors?
Yes No
Download Certification Preview

Users have the option of previewing the data compiled by AMIS before certification by clicking "Download Certification Preview." The first column of the preview file shows the status of a given record. If a record failed a validation, the file shows the data field that caused the record to fail and the validation rule that was not met. To proceed with Interim Certification, click "Yes" when asked if you are ready to submit the records without errors. Users will then be directed to the certification statement page and once they click "Certify NMTC TLR" all submitted TLRs that passed the validation check (all submitted records without errors) will be Interim Certified.



Final Certification

Final Certification for the NMTC TLR is due 180 days after the end of an Organization's Fiscal Year. Final Certified TLR records will be locked from any editing. The status of the TLR Report as reflected in the AMIS Reporting Schedule (i.e., "Submitted," "Pending Receipt", "Submitted-Overdue" etc.) is determined on the date the user runs the "Final Certification" process. The "Final Certification" process closes out the Fiscal Year for any further certification.

Final Certification involves both the reporting of new transactions and changes to the "Annual Update Fields" for "active" transactions that were reported in the prior year.

Note: Once Final Certification has been processed, users can no longer submit/certify records for a given Fiscal Year.

Annual Update Fields

At the beginning of an Organization's fiscal year, the TLR records that were entered and certified in previous fiscal years will be unlocked so that the user can update "Annual Update" fields (these are the only fields the user will be able to successfully edit). Once users have made the appropriate annual updates to their TLR records, they will be able to proceed with Interim Certification and Final Certification of the TLR. Again, after Final Certification, all the records will be locked from editing until the next fiscal year.

Object	Annual Update Fields
TLR Project	-Actual Jobs Created (Construction)
	-Actual Jobs Created (Financed)
	-Actual Jobs Created (Tenant)
	-Annual Gross Revenue (Reporting Period)
TLR Note	-Amount Charged Off
	-Amount Recovered
	-Days Delinquent
	-Loan Status
	-Number of 60 Days or More Delinquent
	-Number of Times the Loan Restructured
	-Original Loan/Investment Amount
	-Principle Balance Outstanding
	-Term
	-QLICI Level

There are three ways to update existing records.

- 1. Manually update each record from the User Interface (UI).
- 2. Use the CSV file upload functionality. See below for directions.
- 3. Use the XML file upload functionality. See below for directions.

CSV Upload Functionality

- 1. Go to the TLR Import/Export/Certify Page.
- 2. Search for the organization you are associated with and download the two update templates called Update_NMTC_TLR_Project.csv and Update_NMTC_TLR_Note.csv.

TLR Data Export Template	
New NMTC TLR Project August 2020.csv	Update NMTC TLR Project.csv
New NMTC TLR Note August 2020.csv	Update NMTC TLR Note.csv
New NMTC TLR Address August 2020.csv	
New NMTC Loan Source and Disburements August 2020.csv	

- 3. Make any necessary modifications to the records on each template.
- 4. Upload your updates using the import NMTC TLR Project Update and Import NMTC TLR Note Update import data links. The rest of the process follows the regular CSV File Upload process.

TLR Data Import Links	
Import New NMTC TLR Project	Import NMTC TLR Project Update
Import New NMTC TLR Note	Import NMTC TLR Note Update
Import New NMTC TLR Address	
Import New NMTC Loan Source and Disbursement	

XML Upload Functionality

Updates are also possible through the XML File Upload process on the TLR Import/Export/Certify Page, using the Update NMTC TLR Data.XML template and the Import XML NMTC TLR link

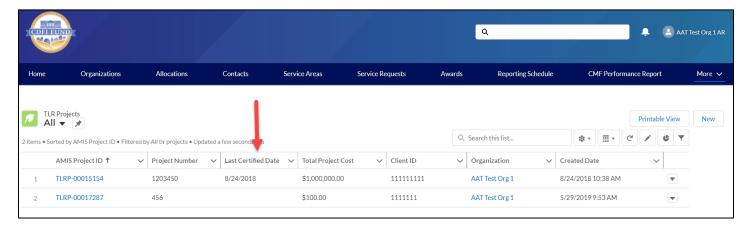
To check whether a TLR Project has successfully been certified (i.e. has undergone Final Certification), navigate to the "TLR Projects" tab located in the "More" dropdown.

VICDEL EUNE							۹		📮 🚨 AAT Test Org 1 AR
Home	Organizations	Allocations	Contacts	Service Areas	Service Requests	Awards	Reporting Schedule	CMF Performanc	e Report More
Recent Ite	ems			My Tasks					Closeout Reports
TLRP-000151	54								Multi-CDE Projects
				Today	•				TLR Notes
TLRN-000347	765			Completed	Date		Status	Subject	TLR Projects
AAT Test Org	1 AR								Loan Source and Disburs
				Calendar Septembe	er 12, 2021-Septemb	oer 18, 2021	< >	Today C	CDFITLR
Custom L	inks			GMT -4 SUN 12	MON 13 TUE 14	VED 15 THU 16	5 FRI 17 SAT 18		Consumer Loans/Investm
	itional Organizations							SEPTE	TLR import/Export/Certif

Select "All" from the "View" list.

ome	Organizations	Allocations	Contacts	Service Areas	Service Requests	Awards	Reporting Schedule	CMF Performance Report	More
TLR Pro Rece	ently Viewed 👻 🕈	Ŧ							New
LIST VI	IEWS					Q Sear	ch this list	\$ • E • C • • •	
All								~	
	cently Viewed (Pinned list)								

All TLR Project that have successfully passed through Final Certification will have a date displayed under "Last Certified Date."



Note: If you happen to have performed Final Certification in error (i.e. you have additional records you need to submit), please contact the AMIS Help Desk at <u>AMIS@cdfi.treas.gov</u> for further assistance.

What's New in the NMTC Allocatee TLR Guidance?

New Data Points

There are several new data points which have been added to the Project Level report. They are described below based on topic.

Depth of Public Subsidy Data Points

To better measure the depth of public subsidy for NMTC transactions, a new data point is added to the NMTC Allocatee TLR:

• Estimated Annual Net Operating Income

Community Outcomes Data Points

The new additions to the community outcome reporting in the NMTC Allocatee TLR include:

- Projected Full-Time Equivalent (FTE) Jobs to Be Created or Retained at Businesses Financed
- Actual Full-Time Equivalent (FTE) Jobs Created or Retained at Businesses Financed
- Job Quality Measures
- Identify Accessible Jobs Measure
- Number of Accessible Jobs
- Type of Business Loan
- Native American-Owned or Controlled Businesses
- Number of People Served by Commercial Goods or Services
- Number of People Served by Community Goods or Services
- Number of Households Served by Infrastructure Services
- Identify Environmental Restoration and/or Sustainability Outcome Measure
- Quantify Environmental Restoration and/or Sustainability Outcome

Allocation Agreement Compliance Data Points

To enhance the Fund's ability to assess certain provisions of the Allocation Agreement when QLICIs are originated, the CDFI Fund will collect the following new data points:

- Below Market Interest Rate at origination
- Blended Interest Rate at origination
- Comparable Blended Interest Rate at origination
- What is Interest Rate Comparable at origination?
- Interest Rate Comparable at Origination Other

Changes to Existing Data Points

There are several existing data points at the Project Level report which have either been revised or deleted. They are described below based on topic.

Fees and Transaction Costs

Data fields on fees and transaction costs have been revised to ensure that they are mutually exclusive. In addition, all data points will be reported as actual dollar amounts. Three data points related to fees and transaction costs have been deleted due to lack of usage.

Revised fields:

- Total QEI Proceeds Retained by the CDE or CDE Affiliate
- Upfront Fees to the CDE or CDE Affiliate
- Upfront Fees to Investors or Investor Affiliates
- Upfront Fees to Unaffiliated Third Parties
- Upfront Transaction Costs
- Ongoing Fees to the CDE or CDE Affiliate
- Ongoing Fees Paid to Investors or Investor Affiliates
- Ongoing Fees to Unaffiliated Third Parties
- Ongoing Transaction Costs
- Back-end Fees to CDE or CDE Affiliates
- Back-end Fees to Investors or Investor Affiliates
- Back-end Fees to Unaffiliated Third Parties
- Back-end Transaction Costs

Deleted fields:

- Other Sources of Compensation and Profits Charged to Investors
- Other Sources of Compensation and Profits Charged to Borrowers/Investees
- Other Sources of Compensation and Profits Charged to Other Entities

Depth of Public Subsidy Data Points

For "Total Project Cost Public Sources," the revised guidance shown in italics states that Allocatees must "include federal, state, and local government funds, *including funding derived from other tax credits (state and federal) used to directly finance the NMTC project and that were not part of the leverage structure.*"

Community Outcomes Data Points

The revisions to existing data fields community outcome reporting in the NMTC Allocatee TLR include:

- Minority-Owned or Controlled Businesses
- Women Owned or Controlled
- Low-Income Owned or Controlled
- Race
- Hispanic Origin

Allocation Agreement Compliance Data Points

In addition, the CDFI Fund has eliminated the following data points that are no longer relevant in assessing compliance, given that they relate to data points after origination:

- Below Market Interest Rate the end of the reporting period
- Blended Interest Rate the end of the reporting period
- Comparable Blended Interest Rate the end of the reporting period
- Below Market Interest Rates or Flexible Terms Required under Allocation Agreement
- Below Market Interest Rate at the end of the reporting period
- What is Interest Rate Comparable at the end of the reporting period?
- Interest Rate Comparable -- Other
- Interest Rate Financial Note Terms at the end of the reporting period

New User Features

- There are no new user features at this time.

Generating NMTC Reports

1. To generate TLR Reports, log into the CDFI Fund's Awards Management Information System (AMIS) and click on the "Organizations" tab.

CDFI FUND	ĸ						٩		AT Test Org 1 AR
Home	Organizations	Allocations	Contacts	Service Areas	Service Requests	Awards	Reporting Schedule	CMF Performance Report	More 🗸

2. Find the Organization whose reports you want to view and click on the link.

Home	Organizations	Allocations	Contacts	Service Areas	Service Requests	Awards	Reporting Schedule	CMF Performance Report	More 🗸
Organiza Rece	ations ntly Viewed 🔻	Ŧ							
1 item • Updated	a few seconds ago						Q Search this list	\$\$ ▼ III ▼ C'	/ C Y
	Organization Name			✓ Phone			✓ Organization Own	er Alias	~
1	AAT Test Org 1			1521234561					

3. Once on the Organization page, scroll to the bottom of the details and locate the 'Custom Links' section. Links to available reports will be listed in the section.

✓ Custom Links		
NMTC Address Detailed Report	NMTC Project Notes Report	NMTC TLR Notes Summary Report
NMTC Address Summary Report	NMTC TLR Notes Detailed Report	NMTC TLR Project Detail Report Link
NMTC TLR Project Summary Report	Consumer Loan/Investments Originated Report	

4. Left click on the report you would like to generate.

NMTC Address Detailed Report NMTC Address Summary Report NMTC TLR Project Summary Report

The report generates in a new window with all records that meet the report's built-in criteria. Customization is not possible at this point.

The report provides a Printable View button and an Export Details button

Last Certified Date	AMIS Address ID	Organization: Organization Name	TLR Project: AMIS Project ID	Project Number	Multi- CDE Project Number: Multi- CDE Project ID	Project Street Address Line 1	Project Street Address Line 2	Project City	Project State	Project Zip Code	Project Zip Code +4	Project FIPS Code	Project Longitude (X- Coordinate)	Project Latitude (Y- Coordinate)	Investee Street Address Line 1	Investe Street Addres Line 2
	TLRA- 0024415		TLRP- 00020693	2020	10	651 W James Lee Blvd	-	Crestview	FL	32536	-	-	-		651 W James Lee Blvd	-

5. The Printable View button creates a formatted Excel spreadsheet of the report, suitable for presentation.

•	< Public NMTC A	-				
	Export Report					
	Export File Encoding	ISO-8859-1 (General US &	Western European, ISO-LA	ATIN-1) 🗸		
	Export File Forn at	Excel Format .xls Comma Delimited .csv Excel Format .xls Excel Format .xls Excel	Done			
ſ	A B	С	D	E	F	
_	Public NMTC Address Detailed Report				1	
F	Generated By:					
	TestUser Org01AR01					
	Community Development Financial In	nstitution Fund				
	7/30/2021 12:53 PM Filtered By:					
ľ	Show: All tir addr	esses				
	Last Certified Date AMIS Address ID	Organization: Organization Name	TLR Project: AMIS Project ID	Project Number	Multi-CDE Project Number: Multi-CDE Project ID	Project
:		-	TLRP-00020693	2020	1 -	651 W
ł	- TLRA-0024636	-	TLRP-00021075	test4	-	7600 gl
1	- TLRA-0024590	-	TLRP-00016078	Test1	-	4110 fo

6. The Export Details button creates either an unformatted Excel or CSV spreadsheet of the report suitable for analysis, data manipulation (such as filtering) and import into other systems

Understanding the Data Point Boxes

Below is a diagram of how to read and understand the data point boxes listed in the section <u>CDE</u> <u>Transaction Level Report – Data Point Guidance</u>.

Each data point is color-coded according to its related requirements.

Purpose of Color Coding
Mandatory – A response must be provided or the TLR will not be accepted.
Conditionally Required – This field will become enabled and require an answer based on a response in a previous field.
Optional – Not required to provide a response although it is recommended.
AMIS System Generated – User response is not allowed.

Example 1:	
This section will let you know when a field is mandatory or conditionally required as well as provide a clear explanation on other validations associated with the data point	Location of data point in the excel template
Title of the Data Point Compliance Check Indicates when a data point may be used for compliance purposes - Description of what information should be entered as a response	(Notes-Investments tab: Column A)
Validations:	
Required format for how the response should be	reflected. For example, numeric v. text

Example 2:

The of	f the Da	ta Point
- Descrip	otion of what i	(Project tab: Col nformation should be entered as a response
Validations	-	
-	o Conditio	nally Required if Example Data Point 1 = VALUE
Please inse	rt a value belo	ow:
→ \	VALUE1	Description of Value 1
	VALUE2	Description of Value 2
		Description of Value 3
· ·	VALUE3	

Who to contact for help

If you are experiencing any difficulties with the data entry portion of your report, including document errors, system errors, and basic questions, please contact the AMIS Helpdesk. The most effective means of requesting support is submitting a Service Request. From the AMIS Service Request tab, select the "Create New Service Request" button. Select "Continue" to accept the default record type of "General Inquiry." Ensure that "NMTC-AMIS technical problem" is selected for the Type drop-down field.

Alternatively, the Allocatee may send an email to AMIS@cdfi.treas.gov. Please type, "NMTC: TLR Assistance Needed" in the subject line of the email. A technical support staff person will generally reply within 24 hours on weekdays. Allocatees may also phone the CDFI Fund IT Help Desk at (202) 653-0422. If a technical support staff person is unavailable to immediately assist, please leave a message and a staff person will return the call within 36 hours on weekdays.

CDE Transaction Level Report – Data Point Guidance

Notes-Investments

Note: For the crosswalk guide on the NMTC TLR field level changes from the previous round refer to the "CIIS to AMIS Crosswalk NMTC TLR".

Project Number Transaction Mandatory Info (Column B)

TLR Project is used to link a Financial Note(s) to a distinct Project and to track Projects across reporting periods. This field is also used for navigational purposes. This field is automatically generated for the user by the system and is used to link a Financial Note(s) to a distinct Project and to track Projects across reporting periods.

Validations:

• Mandatory Field (Automatically Generated for the user by the system)

Response must be numeric - up to 8 digits

Originator Transaction ID Transaction Mandatory Info (Column C)

Assign a unique Originator Transaction ID to track Financial Note.

Validations:

- Mandatory Field
- Each Originator Transaction ID must be **unique** to each financial note. Duplicate Originator Transaction ID's will cause errors in the file.
- Allocatees **MUST** use the same Originator Transaction ID for each reporting period.
- Originator Transaction ID's can not contain any special characters such as, but not limited to, commas and exclamation points.

Response must be text - up to 20 characters

Last Certified Date Transaction Mandatory Info

AMIS will populate this field with the date the TLR object was certified.

Validations:

• This field will only populate when the user has certified the TLR object

Format of mm/dd/yyyy

Purpose Transaction Mandatory Info (Column D)

Choose one of the pre-defined values below and identify the primary purpose of the financial note if there are multiple purposes (for example, a loan funding both the purchase of a fixed asset and a facility improvement), select the purpose with the largest percentage of the transaction.

Validations:

• Mandatory Field

Please select one of the following:

BUSINESS	Non-Real Estate Business: Financing to for-profit and nonprofit businesses with more than five employees or in an amount greater than \$50,000 for a purpose that is not connected to the development (including construction of new facilities and rehabilitation/enhancement of existing facilities), management, or leasing of real estate.
MICRO	Non- Real Estate Microenterprise: Financing to a for-profit or non-profit enterprise that has five or fewer employees (including the proprietor) with an amount no more than \$50,000 for a purpose that is not connected to the development (including construction of new facilities and rehabilitation/enhancement of existing facilities), management, or leasing of real estate.
RECOCOM	Real Estate – Construction/Permanent/Acquisition w/o Rehab – Commercial: Financial Note is for predevelopment financing, construction or permanent financing, or acquisition without rehabilitation of office, retail, manufacturing, or community facility space. Include mixed-use real estate that combines both commercial and residential use.
RECOMULTI	Real Estate – Construction–Housing-Multi Family: Financial Note is for predevelopment financing, or construction of multifamily housing.
RECOSINGLE	Real Estate – Construction–Housing-Single Family: Financial Note is for predevelopment financing, or construction of single-family housing.
RERHCOM	Real Estate–Rehabilitation–Commercial: Financing is to rehabilitate office, retail, manufacturing, or community facility space. Financial Note may include acquisition costs. Include mixed-use real estate that combines both commercial and residential uses. Exclude acquisitions without rehabilitation.
RERHMULTI	Real Estate – Rehabilitation – Housing – Multi Family: Financing is to rehabilitate or acquire single family housing.
RERHSINGLE	Real Estate – Rehabilitation – Housing – Single-Family: Financing is to rehabilitate or acquire single family housing.
OTHER	Other: Financial note purpose does not match any of the purposes defined above.

Transaction Type Transaction Mandatory Info (Column E)

Report the type of transaction for the financial note by choosing one of the options below.

Validations:

• Mandatory field

Please select one of the following:

TERM	Term Loan
EQTYINV	Equity Investment
LOC	Line of Credit
DEBTEQTY	Debt with Equity
OTHER	Other

Loan Status Transaction Mandatory Info (Column F)

Annual Update Field

Report the status of the loan/investment amount at the reporting period end.

Loans that were "modified" (i.e. increase in principal) should be reported as **RESTRUCT** and the modified loan also reported as a new transaction.

Validations:

• Mandatory Field

Please select one of the following:

ACTIVE	Active – the financial note was open, on-the-books, and/or had some sort of activity during the reporting year.
ACTIVE END	Active but the financial note has reached the end of its seven-year compliance reporting period.
CLOSED	Closed in good standing – a loan or line of credit that is paid in full (not refinanced) or an equity investment that has been exited.
SOLD	Sold – the financial note is off-the-books but not paid in full.
CHARGEDOFF	Charged off - the financial note is off-the-books but not paid in full.
REFIN	Refinanced - the financial note has been paid in full and the remaining principal amount has been refinanced by another lender.
RESTRUCT	Restructured with a charge off or modified.

Date Originated Financial Note Term (Column G)

Report the date that a legally binding note has been signed by the borrower/investee in favor of the lender/investor.

Validations:

- Mandatory Field
- Date Originated must be prior to the current date.
- See the <u>Date Formatting</u> section for more information.

The response must be in the format of mm/dd/yyyy

Date Formatting

<u>Common Question: I have uploaded my file, but it says that I have not provided a response for this date column/date column is in the incorrect format. I see my date entered, how do I fix it?</u>

The most common fix is to make sure the date column is formatted correctly. When entering an answer into a cell that requires a date, make sure to format the cell as below. This can be done by right clicking on the cell(s). Although it may not fully appear as if it is in the correct format (March 3, 2014 will appear as 3/3/2014 as opposed to 03/3/2014), rest assured, this is correct.

Number Alignment
ategory: General Number Currency Accounting Date Time Percentage Fraction Scientific Text Special Custom

Original Loan/Investment Amount Financial Note Term (Column H)

Annual Update Required

Report the amount of the loan/investment.

Validations:

- Mandatory Field
- Original Loan/Investment Amount cannot be greater than \$50,000 if <u>Purpose</u> = MICRO.
- Must be greater than or equal to zero

Response must be in numeric format

Refinancing Financial Note Terms (Column I)

Report whether the loan/investment is a new origination or a refinance of an existing loan/investment with QEI funds. Validations:

Mandatory Field

Please select one of the following:

NEWORIGINATION	New Origination
REFINANCEALLOC	Refinance of Allocatee (or Affiliate) Loan/Investment
REFINANCEUNAFF	Refinance of Un-Affiliated Third-Party Loan/Investment

Construction or Permanent Financing Financial Note Terms (Column J)

Report whether the loan/investment is for construction or permanent financing.

Validations:

• Conditionally Required if <u>Purpose</u> = RECOCOM

Please select one of the following:

CONSTRUCTION	Construction
PERMANENT	Permanent
ВОТН	Both construction and permanent

Take-out or Acquisition Financing Financial Note Terms (Column K)

Report whether the loan/investment is for take-out or acquisition financing.

Validations:

• Conditionally Required if <u>Construction or Permanent Financing</u> = PERMANENT or BOTH

Please select one of the following:

TAKEOUT	Take-out financing
ACQUISITION	Acquisition without rehabilitation

Acquisition or Rehabilitation Financial Note Terms (Column L)

Report whether the loan/investment includes financing for the acquisition of the property.

Validations:

• Conditionally Required if <u>Purpose</u> = RERHCO

Please select one of the following:

ACQUISITIONREHAB	Acquisition and rehabilitation
REHABILITATION	Rehabilitation only

Rehabilitation Amount Financial Note Terms (Column M)

Report the portion of the Original Loan/Investment Amount that was used for the rehabilitation.

Validations:

- Conditionally Required if <u>Acquisition or Rehabilitation</u> = AQUISITIONTREHAB
- Response must be in dollars greater than zero
- **Exclude** leveraged dollars.

Response must be in numeric format

Loan Origination Fees Financial Note Terms (Column N)

Report the total loan origination fees, including processing, credit report, and other fees.

Validations:

- Conditionally Required if <u>Transaction Type</u> = Term Loan, Line of Credit, or Debt with Equity
- Value must be > 0 AND less than or equal to Original Loan Investment Amount
- **Exclude** points

Response must be in dollars up to 2 decimal places

Interest Rate at Origination Financial Note Terms (Column O)

Report the interest rate in effect at the origination of the loan.

Validations:

- Conditionally Required if <u>Transaction Type</u> = Term Loan, Line of Credit, or Debt with Equity.
- Enter the percentage as a whole number (i.e. if the Interest Rate at Origination is 2.0%, enter 2.0
- Value must be $\Rightarrow 0$ AND ≤ 100

The response must be in numeric format up to 3 decimal places

Interest Type Financial Note Terms (Column Q)

Choose one of the pre-defined values below and report the type of interest.

Validations:

• Conditionally Required if <u>Transaction Type</u> = Term Loan, Line of Credit, or Debt with Equity.

Please select one of the following:

FIXED	Fixed
ADJ	Adjustable

Points Financial Note Terms (Column R)

Report the points charged to the borrower at origination.

Validations:

- Conditionally Required if <u>Transaction Type</u> = Term Loan or Debt with Equity
- Report the points as a percentage of the original loan amount
- Include points for the particular financial note reported

Response must be in numeric format up to 3 decimal places

Amortization Type Financial Note Terms (Column S)

Choose one of the pre-defined values below and report how the financial note is amortized.

Validations:

• Conditionally Required if <u>Transaction Type</u> = Term Loan, Line of Credit, or Debt with Equity

Please select one of the following:

FULLAMORT	Fully Amortized – Amortization schedule includes both interest and principal payments throughout the life of the loan.
PARTAMORT	Partially Amortized – The amortization schedule includes some principal payments throughout the life of the loan, with a larger principal payment at maturity.
NONAMORT	Non-Amortizing – Amortization schedule includes interest only payments with a single principal payment at maturity.
OTHER	Other

Length of Amortization Period (in months) Financial Note Terms (Column T)

Report the length of the amortization period.

Validations:

- Conditionally Required if <u>Amortization Type</u> = FULLAMORT or PARTAMORT
- Report the Length of Amortization Period in months

Response must be in numeric format

Period of Interest Only Payments (in months) Financial Note Terms (Column U)

Report the number of interest only payments at the time of origination.

Validations:

- Conditionally Required if <u>Transaction Type</u> = Term Loan
- Report the Period of Interest Only Payments in months
- Period of Interest Only Payments must be less than the amount reported as the <u>Term</u>

Response must be in numeric format

Term (in months) Financial Note Terms (Column V)

Annual Update Required

For each loan and line of credit, report the full term in months. Report the full term, not the remaining term.

Validations:

• Conditionally Required if <u>Transaction Type</u> = Term Loan, Line of Credit, or Debt with Equity

Response must be in numeric format

Guarantee Financial Note Terms (Column W)

If any portion of the loan is guaranteed, choose one of the pre-defined values below and report the source.

Validations:

- Conditionally Required if <u>Transaction Type</u> = Term Loan, Line of Credit, or Debt with Equity
- **Exclude** performance guarantees

Please select one of the following:

SBA	Small Business Administration (SBA)
USDA	US Department of Agriculture (USDA)
OTHERGOV	Other Federal Government Source
PERSONAL	Personal Guarantee
OTHER	Other
NONE	None

Lien Position Financial Note Terms (Column X)

Choose one of the pre-defined values below and report the CDE's lien position.

Validations:

• Conditionally Required if <u>Transaction Type</u> = Term Loan, Line of Credit, or Debt with Equity Please select one of the following:

FIRST	First
SECOND	Second
UNSECURED	Unsecured Debt
OTHER	Other

Collateral Type Financial Note Terms (Column Y)

Choose one of the pre-defined values below and report the type of collateral pledged for the loan/investment.

Validations:

• Conditionally Required if <u>Transaction Type</u> = Term Loan, Line of Credit, or Debt with Equity Please select one of the following:

RE	Real Estate
REOTHER	Other Real Estate
VEH	Vehicle
EQUIP	Equipment
INVENTORY	Inventory
REC	Receivables
HOMEEQTY	Home Equity
OTHER	Other
NONE	None

Collateral Value at Origination Financial Note Terms (Column Z)

Estimate and report the fair value of the collateral at the time of origination.

Validations:

• Conditionally Required if <u>Transaction Type</u> = Term Loan, Line of Credit, or Debt with Equity

Response must be in numeric format

Equity-Like Features Financial Note Terms (Column AA)

Choose one of the pre-defined values below and report the type of equity-like feature.

Validations:

- Conditionally Required if <u>Transaction Type</u> = Debt with Equity
- If a loan has more than one equity-like feature, choose the one appearing first in the loan agreement

Please select one of the following:

CONVDEBT	Convertible Debt – Loan agreement specifies an option to convert all or part of the loan amount to equity
PERFINT	Performance Based Interest Rate – Loan's interest rate adjusts based on the borrower's performance.
ROYALTIES	Royalties – Loan has a royalty participation that gives the investor the right to a percentage of the borrower's sales or profits.
WARRANTS	Warrants – Loan agreement gives the investor the right to purchase the portfolio company's stock at a later date at a pre-negotiated price.
OTHER	Other – Loan Agreement specifies an equity-like feature not described above.

Equity Injection Amount Financial Note Terms (Column AB)

Equity injection is an underwriting mechanism used to help borrowers who lack collateral to qualify for a loan. The equity injection measures the amount of the borrower's own assets invested in the business. Report the equity injection amount provided by the investee/borrower (i.e. down payment for a purchase mortgage or the value of machinery the borrower purchased for the financed project).

Validations:

- Optional field
- Include both cash and non-cash injections

Response must be in numeric format

Advanced Purchase Commitment (Column AC)

Report whether the loan/investment is an advance purchase commitment.

Validations:

• Conditionally Required if QLICI Type = QALICB

Response must be YES or NO

Seller Organization (Column AD)

Report the seller organization.

Validations:

• Conditionally Required if <u>Advance Purchase Commitment</u> = YES

Response must be text

Equity Product

Compliance Check

Report whether the financial note is an equity product.

Validations:

- Mandatory field
- Reject if Equity Product = YES & <u>Transaction Type</u> = Term Loan, Line of Credit, Debt with Equity or Other

Response must be YES or NO

Equity-Equivalent Terms & Conditions

Compliance Check

Report whether the financial note has equity-equivalent terms and conditions.

Validations:

Mandatory field

Response must be YES or NO

(Column AE)

(Column AF)

Debt with Equity Features

Compliance Check

Report whether the financial note has debt with equity features.

Validations:

- Mandatory field
- Reject if Debt with Equity Features = YES & <u>Transaction Type</u> = Term Loan, Equity, Line of Credit or Other

Response must be **YES** or **NO**

Subordinated Debt

Compliance Check

Report whether the financial note is subordinated debt.

Validations:

- Mandatory field
- If <u>Lien Position</u> = FIRST then Subordinated Debt must = NO

Response must be YES or NO

Below Market Interest Rate at Origination (Column AI) Compliance Check Report whether the financial note had below market interest rate at origination. Validations: • Mandatory field • Reject if Below Market Interest Rate at Origination = YES AND Interest Rate at Origination >= Comparable Interest Rate at Origination Comparable Interest Rate at Origination

46 | Page

(Column AG)

(Column AH)

Comparable Interest Rate at Origination

(Column AJ)

Report the comparable market interest rate at origination that the Allocatee used to determine that the financial note had a below market interest rate.

Validations:

- Conditionally required if <u>Below Market Interest Rate at Origination</u> = YES
- Comparable Interest Rate at Origination must be greater than Interest Rate at Origination AND <= 100
- Enter the percentage as a whole number (i.e. if the Comparable Interest Rate at Origination is 2.0%, enter 2.0)

Response must be in numeric format up to 3 decimal places

What is Interest Rate Comparable at Origination?

(Column #)

Choose one of the pre-defined values below and report the interest rate comparable at origination.

Validations:

• Conditionally Required if <u>Below Market Interest Rate at Origination</u> (Financial Note) = YES

Please select one of the following:

NONNMTC	CDE's Non-NMTC Transaction
PARENT	CDE's Parent/Affiliate
BANKS	Banks
OTHER	Other

Interest Rate Comparable at Origination – Other

(Column #)

Provide further explanation for what the interest rate is comparable to at origination.

Validations:

• Conditionally Required if <u>What is Interest Rate Comparable</u> At Origination= OTHER

Response must be text

Lower than Standard Origination Fees (Financial Note)(Column AO)

Lower than Standard Origination Fees

Compliance Check

Report whether the financial note has lower than standard origination fees.

Validations:

• Mandatory field

Response must be **YES** or **NO**

Standard Origination Fees

(Column AP)

Report the comparable market origination fees that the Allocatee used as a benchmark to determine that the financial note has lower than standard origination fees.

Validations:

- Conditionally required if <u>Lower than Standard Origination Fees (Financial Note)</u> = YES
- Standard Origination Fees must be greater than Loan Origination Fees AND less than or equal to Original Loan Amount

Response must be numeric up to 2 decimal places

Longer than Standard Period of Interest Only Payments (Column AQ)

Compliance Check

Report whether the financial note has longer than standard period of interest only payments.

Validations:

- Mandatory field
- If <u>Transaction Type</u> = Term Loan, Line of Credit, or Debt with Equity or Other than Longer than Standard Period of Interest Only Payments must = YES or NO

Response must be YES, NO, or NA

Standard Period of Interest Only Payments

Report the comparable market period of interest only payments. Provide the benchmark period, in months, that the Allocatee used to determine that the financial note has a longer than standard period of interest only payments.

Validations:

- Conditionally Required if <u>Longer than Standard Period of Interest Only Payments</u> = YES
- Report amount in months
- Standard Period of Interest Only Payments **must** be less than <u>Period of Interest Only Payments</u>

Response must be numeric

(Column AR)

Longer than Standard Amortization Period

Compliance Check

Report whether the financial note has a longer than standard amortization period.

Validations:

- Mandatory field
- If <u>Transaction Type</u> = Term Loan, Line of Credit, or Debt with Equity or Other then Longer than Standard Period of Interest Only Payments must = YES or NO

Response must be YES, NO, or NA

(Column AT)

Standard Amortization Period

Report the comparable market amortization period. Provide the benchmark period, in months, that the Allocatee used to determine that the financial note has a longer than standard amortization period.

Validations:

- Conditionally Required if Longer than Standard Amortization Period = YES
- Report amount in months
- Standard Amortization Period must be less than Length of Amortization Period

Response must be numeric

(Column AU)

What is Standard Amortization Period Comparable?

Standard Amortization Period Comparable?

Choose one of the pre-defined values below and report the standard amortization period comparable.

Validations:

• Conditionally Required if <u>Longer than Standard Amortization Period</u> = YES

Please select one of the following:

NONNMTC	CDE's Non-NMTC Transaction
PARENT	CDE's Parent/Affiliate
BANKS	Banks
OTHER	Other

(Column AS)

50 | Page

Standard Amortization Period Comparable – Other

Provide further explanation for what the standard amortization period is comparable to.

Validations:

• Conditionally required if <u>What is Standard Amortization Period Comparable?</u> = OTHER

Response must be text

Nontraditional Forms of Collateral

Compliance Check

Report whether the financial note has a nontraditional form of collateral.

Validations:

• Mandatory field

Response must be YES or NO

Traditional Form of Collateral

Choose one of the pre-defined values below and report the comparable market form of collateral that the Allocatee used as a benchmark to determine that the financial note has a nontraditional form of collateral.

Validations:

• Conditionally Required if <u>Nontraditional Forms of Collateral</u> = YES

Please select one of the following:

(Column AW)

(Column AV)

(Column AX)

RE	Real Estate
REOTHER	Other Real Estate
VEH	Vehicle
EQUIP	Equipment
INVENTORY	Inventory
REC	Receivables
HOMEEQTY	Home Equity
OTHER	Other
NONE	None

What is Traditional Forms of Collateral Comparable?

(Column AY)

Traditional Collateral Comparable?

Choose one of the pre-defined values below and report the traditional form of collateral comparable.

Validations:

• Conditionally Required if <u>Nontraditional Forms of Collateral</u> = YES

Please select one of the following:

NONNMTC	CDE's Non-NMTC Transaction
PARENT	CDE's Parent/Affiliate
BANKS	Banks
OTHER	Other

Traditional Form of Collateral Comparable – Other (Column AZ)

Traditional Collateral Comparable Other

Provide further explanation for what traditional form of collateral is comparable.

Validations:

• Conditionally required if <u>What is Traditional Forms of Collateral Comparable?</u> = OTHER

Response must be text

QLICI Level

Annual Update Required

Compliance Check

Report whether the financial note was funded with original QEI funds (QEI funds invested for the first time), a reinvestment of repaid QLICI(s), or both by choosing an option below.

Validations:

Mandatory Field

Please select one of the following:

ORIG	Original QEI funds
REINVST	Reinvestment or repaid QLICI's
ORIGREIN	Both

Principal Balance Outstanding

(Column BB)

Annual Update Required

Report the principal balance outstanding at the end of the reporting period.

Validations:

• Conditionally required if <u>Transaction Type</u> = Term Loan, Line of Credit, or Debt with Equity

Response must be numeric

Dollar Amount Used to Finance Non-Real Estate Activities

NRE Activities Finance Amount

(Column BC)

Report, in dollars, the portion of proceeds of the financial notes provided by the CDE that financed non-real estate uses. Non-real estate uses include working capital, inventory, equipment, or any other activity **<u>not connected</u>** to the development (including construction of new facilities and rehabilitation/enhancement of existing facilities), acquisition, management, or leasing of real estate.

Validations:

• Mandatory field

Response must be numeric up to 2 decimal places

(Column BA)

New Originator Transaction ID of Restructured Loan

New Restructured Loan Transaction ID

Report the new Originator Transaction ID for each financial note that was restructured.

Validations:

- Conditionally required if Loan Status = RESTRUCT
- Information provided must match a current or previously submitted Originator Transaction ID (All previously submitted IDs by the Organization regardless of the associated Project)

Response must be text

Days Delinquent

Annual Update Required

Report the number of days that the required loan payment is past due at the reporting period end. If a borrower made a partial payment on the due date but still owes any part of the payment, report that payment as past due.

Validations:

• Conditionally required if <u>Transaction Type</u> = Term Loan, Line of Credit, Debt with Equity or OTHER

Response must be numeric

Number of Times 60 Days or More Delinquent

Number of 60 Days or More Delinquent

Annual Update Required

Report the number of times the loan has been 60 days or more delinquent during the life of the loan.

Validations:

- Conditionally required if <u>Transaction Type</u> = Term Loan, Line of Credit, Debt with Equity or OTHER
 - Number of Times 60 Days or More Delinquent must be equal to or greater than the value reported the previous year.

Response must be numeric

(Column BD)

(Column BF)

(Column BE)

Number of Times the Loan was Restructured

Number of Times the Loan Restructured

Annual Update Required

Report the number of times the loan was restructured during the life of the loan.

Validations:

- Conditionally required if <u>Transaction Type</u> = Term Loan, Line of Credit, Debt with Equity or OTHER
- Number of Times the Loan was Restructured must be equal to or greater than the value reported the previous year.

Response must be numeric

Amount Charged Off

Annual Update Required

Report the amount charged off during the life of the loan.

Validations:

- Conditionally required if <u>Transaction Type</u> = Term Loan, Line of Credit, Debt with Equity or OTHER
- Reject if Transaction Type = Equity or if Loan Status = Active
- Amount Charged Off + <u>Amount Recovered</u> must be less than or equal to <u>Original Loan/Investment</u> <u>Amount</u>

Response must be numeric

Amount Recovered

Annual Update Required

Report the amount recovered as of the reporting period end date.

Validations:

- Conditionally required if <u>Transaction Type</u> = Term Loan, Line of Credit, Debt with Equity or OTHER and <u>Loan Status</u> = ACTIVEEND, CLOSED, SOLD, CHARGED, REFIN, or RESTRUCT.
- Amount Recovered must be equal to or greater than the value reported the previous year.

Response must be numeric

(Column BH)

(Column BG)

(Column BI)

Actual Rate of Return

(Column BJ)

Report the investor's internal rate of return at the end of the reporting period.

Validations:

• Conditionally required if <u>Transaction Type</u> = Equity Investment

Response must be numeric format up to 3 decimals

Projected Residual Value of QLICI that May be Obtained by the QALICB

Projected Residual Value of QLICI

(Column BK)

Report the amount of any equity or debt investment which may be acquired by the QALICB as the result of a put/call option or other arrangement.

Validations:

- Conditionally required if <u>QLICI Type</u> = QALICB and Date Originated is > 12/31/2010
- When <u>Loan Status</u> = CLOSED, please place the final value of the QLICI obtained by the QALICB through a put/call option or other arrangement.

Type of Business Loan

Choose one of the pre-defined types below that best describes the type of business loan provided to the QALICB. This is a conditionally required response when the user selects the loan "Purpose" field for either "Business" or "Micro" which then requires the recipient to select one of three broad categories of business loans or investments: Business Working Capital; Business Fixed Capital; and Business Expansion or Business Startup.

Validation:

• Conditionally required if Purpose = BUSINESS, MICRO

• Note that investments in real estate structures cannot be included as "business fixed capital" and instead should be reported in the TLR data point for "Purpose" by selecting the appropriate category. For example "Real Estate – Construction/Permanent/Acquisition w/o Rehab – Commercial," or "Real Estate–Rehabilitation–Commercial," etc.

Select one of the measures below:

Business Working Capital	A loan or investment that will be used to cover any ongoing operating expenses of a business such as payroll, inventory, rent or utility expenses.
Business Fixed Assets	A loan or investment that will be used to pay for any tangible property used in the operation of a business, but which is not expected to be consumed or converted into cash in the ordinary course of events. Commonly financed fixed assets include machinery and equipment, furniture and fixtures, and leasehold improvements.
Business Expansion or Startup	A loan to support the expansion or startup of a business or develop a new product line or service which may include a mix of investments in equipment, salaries, materials, etc., to support the business startup or expansion.

TLR Projects Tab

Project Number

(Column B)

Assign a unique identifier to each Project.

Validations:

- Mandatory field
- Report the TLR Project Number
- NOTE: If you receive the following error "This identifier already exists. To update, please use a different link" when uploading your TLR file please contact the AMIS Help Desk at <u>AMIS@cdfi.treas.gov</u> for help.

Response must be numeric

QLICI Type

 $(Column \ C)$

Compliance Check

Choose one of the pre-defined values below and report whether the QLICI is an investment in another CDE or a QALICB.

Validations:

- Mandatory field
- Non-Profit businesses (except CDE's) and Advanced Purchases = QALICB
- Exclude loan purchases (except Advance Purchases), Financial Counseling, and Other Services (FCOS)

Please select one of the following:

CDE	CDE
QALICB	QALICB

Investee Type

Choose one of the pre-defined values below and report whether the project is an investment in a business or another CDE.

Validations:

- Mandatory field
- If <u>QLICI Type</u> = CDE then Investee Type **must** = CDE
- If <u>QLICI Type</u> = QALICB then Investee Type **must** = BUS

Please select one of the following:

BUS	Business
CDE	CDE

Multi-CDE Project ID

(Column E)

(Column D)

Multi-CDE Project Number

Report the Multi-CDE Project Number that was assigned to the Multi-CDE Project. Use the lookup function to identify and report the Multi-CDE Project ID associated with the project.

Validations:

- Conditionally Required if TLR Project is part of Multi-CDE Project
- Additional guidance can be found in the Multi-CDE section of AMIS
- Response must be a valid project number generated by AMIS under the Multi-CDE Project section
- Use the lookup icon to view a list of Multi-CDE Projects associated with the organization that the TLR Project can be linked to.

Response must be text

Project Results from Investment CDE

Is this project a result of a secondary loan from an investment in a CDE?

Validations:

- Mandatory field
- Response must be Yes or No

(Column F)

Associated Project

If the project results from investment CDE, enter the AMIS project ID.

This field links the secondary loans or investments resulting from an initial CDE-to-CDE QLICI.

Validations:

Conditionally Required if Project Results from Investment CDE = Yes; and QLICI Type and Investment Type = CDE

Fiscal Year

(Column H)

Choose one of the pre-defined values. The system will auto-populate the current and previous Fiscal Year of the TLR Project available.

Validations:

- Mandatory Field
- Project Results from Investment in CDE and Associated Project

Last Certified Date

AMIS will populate this field with the date the TLR object was certified.

Validations:

• This field will only populate when the user has certified the TLR object

format of mm/dd/yyyy

(Column G)

Total Project Cost

Report the total cost of the project being funded.

Validations:

- Mandatory Field
- Include all sources of financing as well as the CDE's portion of the financing
- Response cannot be less than:
 - Total Project Cost >=<u>Total Project Cost Public Sources</u>
 - Total Project Cost >=<u>Total Project Cost Private Investment</u>
 - Total Project Cost >= Total Project Cost Other CDE's + Original Loan/Investment Amount
 - Total Project Cost >=<u>Total Project Cost Public Sources</u> + <u>Total Project Cost Other CDE's</u> + Original Loan Investment Amount + Total Project Cost Private Investment

Response must be numeric

(Column J)

Total Project Cost Public Sources

Report the portion of the <u>Total Project Cost</u> provided by public sources excluding any amount(s) reported in Other Tax Credit Amount and Public Subsidy Used to Fund Leveraged Loan.

Validations:

- Mandatory Field
- Required if Date Originated is greater than 12/31/2022
- Include federal, state, and local government funds, including funding derived from other tax credits (state and federal) used to directly finance the NMTC project and that were not part of the leverage structure.
- Exclude foundation grants and NMTC funds
- Response must be in dollar amount

Response must be numeric

Total Project Cost Other CDE's

Report the portion of the total QLICI investments made by other CDE's into the project from QEI proceeds.

Validations:

- Conditionally Required if Date Originated > 12/31/2009
- Response must be in dollar amount

Response must be numeric

(Column I)

(Column K)

Total Project Cost Private Investment

Report the portion of the private investment in the project (i.e. CDE's using non-QEI proceeds, direct bank loans, direct equity, and other investments).

Validations:

- Conditionally Required if Date Originated > 12/31/2009
- **Exclude** all investments utilizing QEI proceeds
- Response must be in dollar amount

Response must be numeric

Estimated Annual Net Operating Income

(Column #)

In the case of a for-profit entity, report the Estimated Annual Net Operating Income, which is the annual revenue less operating costs of the project. In the case of a non-profit entity, report the Change in Net Assets or the Addition to Net Assets.

Validations:

- Required if Date Originated is greater than 12/31/2022
- Response must be in dollar amount

Response must be numeric

Loan-to-Value Ratio

Report the loan-to-value ratio at origination for the total project.

Validations:

- Conditionally required if one or more financial notes associated with this project has a <u>Transaction Type</u> = Term Loan
- Enter the percentage as a numeric ratio (i.e. if response is 125%, enter 125)
- Exclude unsecured loans from calculations
- Response must be => 0 AND <=500

Response must be numeric up to 3 decimal places OR NA

63 | Page

(Column L)

(Column M)

Projected Debt Service Coverage Ratio

Report the projected debt service coverage ratio at origination for the total project.

Validations:

- Conditionally required if one or more financial notes associated with this project has a <u>Transaction Type</u> = Term Loan
- Enter the percentage as a numeric ratio (i.e. if response is 125%, enter 1.25)
- The value entered must be => 0 AND <=5.

Response must be numeric up to 3 decimal places OR NA

Loan Loss Reserve Requirement

Report the loan loss reserve requirement for the total project.

- Validations: Conditionally required if one or more financial notes associated with this project has a Transaction Type = Term Loan
- Enter the percentage as a whole number (i.e. if response is 25%, enter 25)
- The Loan Loss Reserve Requirement must be => 0 AND <=100

Response must be numeric up to 3 decimal places OR NA

Investee (Borrower) Guidance

• If the QALICB is a real estate developer, the Investee is the developer.

• If the QALICB is an operating business (non-real estate), the Investee is the business.

• If the QALICB is a single-purpose entity (SPE) created by an operating business to lease back property to that parent business, the Investee is the parent business

Client ID

(Column P)

Report a unique identifier to each client (investee/borrower). The Client ID is used to track the investee/borrower across Projects. Please do not use any names, social security numbers or any other personal identifying information in formulating the Client ID.

Validations:

- Mandatory field
- Do not use names, social security numbers or any other personal identifying information

Response must be text up to 20 characters

(Column N)

(Column O)

Investee TIN

Report the Tax Identification Number (TIN) of the CDE investee/borrower.

Validations:

- Conditionally required if <u>**OLICI Type</u>** = **CDE**</u>
- The Investee TIN and Investee CDE must belong to the same organization

Response must be numeric

(Column R)

Investee CDE Certification Number

If the Project is an investment in another CDE, report the Certification Number of the CDE investee/borrower.

Validations:

- Conditionally required if <u>QLICI Type</u> = CDE
- The Investee CDE Certification Number must be a valid CDE Certification Number.
- The Investee TIN and Investee CDE must belong to the same organization

Response must be numeric

Date Business Established

Report the date formal papers were filed to establish the investee's/borrower's business or the date the first sales occurred.

Validations:

- Optional field
- Date Business Established **must be** >= to <u>Date Originated</u>
- See the <u>Date Formatting</u> section for more information

Response must in the format of mm/dd/yyyy

 $(Column \ Q)$

(Column S)

Entity Structure

(Column T)

Choose one of the pre-defined values below and report the investee's/borrower's business or government structure. Validations:

Conditionally required if Date Originated is after 12/31/2010 •

Please select one of the following:

NONPROFIT	Non-Profit or Not-for-Profit – Based on the IRS categorization for tax purposes
FORPROFIT	For-Profit – Based on the IRS categorization for tax purposes
TRIBAL	Tribal or Village Government – Entity is a tribal or village government, whether or not it has been federally recognized
OTHER	Other – All other structures that do not fit the descriptions above, such as a government or quasi-government entity (i.e. a water authority)

Minority-Owned or Controlled Businesses

(Column U)

Report whether the investee/borrower is at least 51% owned or controlled by one or more individuals that identify themselves as Black or African American, Asian American, or Hispanic or Latino.

Validations:

- Mandatory field
- If the business is a for-profit entity, report whether at least 51% of the owners are minorities.
- If the business is a nonprofit entity, report whether at least 51% of its Board of Directors are minorities.

Response must be YES or NO

Native American-Owned or Controlled Businesses

Report whether the investee/borrower is at least 51% owned or controlled by one or more individuals who are members of Tribal entities recognized by the Bureau of Indian Affairs (BIA) or by individuals having origins in any of the original peoples of Hawaii.

Validations:

- **Mandatory field**
- If the business is a for-profit entity, report whether at least 51% of the owners are Native American.
- If the business is a nonprofit entity, report whether at least 51% of its Board of Directors are Native American.

Response must be **YES** or **NO**

Women Owned or Controlled

Report whether the investee/borrower is at least 51% owned or controlled by one or more women.

Validations:

- Conditionally required if Investee Type = BUS
- If the business is a for-profit entity, report whether at least 51% of the owners are women.
- If the business is a nonprofit entity, report whether at least 51% of its Board of Directors are women.

Response must be YES or NO

(Column W)

Low-Income Owned or Controlled

Report whether the investee/borrower is at least 51% owned or controlled by one or more Low-Income Person

Choose one of the pre-defined values below and report the race of the primary investee(s)/borrower(s)

Validations:

Race

- Conditionally required if Investee Type = BUS
- If the business is a for-profit entity, report whether at least 51% of its equity ownership (or the equivalent in limited liability companies) interest being owned by one or more Low-Income Person.
- If the business is a nonprofit entity, report whether at least 51% of its Board of Directors (i.e. Governing Board) is comprised of individuals who are Low-Income Persons.

Response must be **YES** or **NO**

Validations: **Conditionally required if Investee Type = BUS** • If there is more than one investee/borrower, select the race of the primary investee/borrower • • If there is more than one primary investee/borrower, select the race of one of them If the investee/borrower is of mixed race, report one of the races If the investee/borrower did not provide their information, report NG If the investee/borrower is a corporation, report NA Please select one of the following: AMIND American Indian ALASKAN Alaskan Native ASIAN Asian

(Column V)

(Column X)

AMIND	American Indian
BLACK	Black or African American
HAWAIIAN	Native Hawaiian
PACIFIC	Other Pacific Islander
WHITE	White
OTHER	Other
NG	Not Given
NA	Not Applicable

Hispanic Origin

(Column Y)

Choose one of the pre-defined values below and report whether the primary investee/borrower is Hispanic or Latino.

Validations:

- Conditionally required if Investee Type = BUS
- If there is more than one investee/borrower, respond for the primary investee/borrower
- If the investee/borrower did not provide their information, report NG
- If the investee/borrower is a corporation, report NA

Please select one of the following:

YES	Yes
NO	No
NG	Not Given
NA	Not Applicable

Business Description – Primary

Choose one of the pre-defined values below and report the primary description of the business of the QALICB.

Validations:

- Conditionally required if <u>QLICI Type</u> = QALICB (Investee Type = BUS)
- If <u>QLICI Type</u> = CDE then Business Description Primary **must** = OTHER

Please select one of the following:

Trease select one of the following.	
FOOD	Includes groceries, bakeries, food wholesalers, and farmers' markets
OFFICE	Financial, professional, scientific, management, business, or other office space
INDUSTRIAL	Industrial, manufacturing, transportation, logistics, or warehousing space
HOUSING	Housing
HEALTH	Health, human, and social service facilities
COMMUNITY	Education and community facilities
ARTS	Facilities or space for the performing arts, cultural, entertainment, or other amenities
RETAIL	Retail
HOTEL	Hotel
MIXED	Includes combinations of office/retail, housing, and community spaces.
OTHER	Other

Business Description – Narrative

(Column AA)

Provide an additional description of the type of business that is being financed (e.g. grocery store, Federally Qualified Health Center, charter school, a manufacturing company, etc.) and of the products or services provided by the operating business (e.g. manufacture of farm equipment, early childhood education, primary healthcare, etc.).

Validations:

- Conditionally required if <u>QLICI Type</u> = QALICB (Investee = BUS)
- Description cannot exceed 255 characters

The response must be text

NAICS

(Column AB)

Report the 6-digit North American Industry Classification (NAICS) Code of the QALICB.

Validations:

• Conditionally required if <u>QLICI Type = QALICB</u>

Guidance:

- For investments in leased buildings, the NAICS code for the end user of the leased building should be reported. **Avoid using the NAICS codes for Lessors of Real Estate** (i.e. 6-digit NAICS codes beginning with 531).
- To determine the NAICS code for the QALICB financed, go to <u>http://www.census.gov/eos/www/naics/</u> and use the keyword search for the latest version of NAICS.
- Please note that the NAICS code should match the business described in the Business Description field.

Response must be numeric

Annual Gross Revenue from Business Operations at Time of Loan/Investment

Annual Gross Revenue (Loan/Investment)

(Column AC)

For business Projects, report the investee's/borrower's annual gross business revenue during the most recent 12-month period prior to Project origination for which the information is available. If the QALICB is a single-purpose entity (SPE), report the revenue of the parent business.

Validations:

- Conditionally required if <u>QLICI Type</u> = QALICB
- If the QALICB is a single-purpose entity (SPE) created by an operating business to lease back property to that parent business, report the revenue of the parent business

Annual Gross Revenue from Business Operations Reported During the Reporting Period (Co

(Column AD)

Annual Gross Revenue (Reporting Period)

Annual Update Required

For business Projects, report the investee's/borrower's annual gross business revenue during the most recent 12-month period for which the information is available.

If the QALICB is a single-purpose entity (SPE), report revenue for the parent business

Validations:

• Conditionally required if <u>QLICI Type</u> = QALICB

• If the QALICB is a single-purpose entity (SPE) created by an operating business to lease back the property to that parent business, report the revenue of the parent business

Guidance for Reporting Jobs Projected/Actual Created or Maintained

Currently in AMIS, values must be entered for either the three Projected Jobs fields or the three Actual Job fields in the Project - Outcomes section. The Actual Job fields can be left blank and filled out in the future if the 3 Projected job fields have been completed. Once filled out, the Actual Job fields can only be updated via service request.

Type of Jobs Reported

(Column AE)

Choose one of the pre-defined values below and indicate whether the types of jobs being reported are direct or direct and indirect.

Validations:

• Conditionally required if <u>Purpose</u> = BUSINESS, MICRO, or any Real Estate option

Please select one of the following:

DIRECT	Direct jobs
DIRECT/INDIRECT	Direct/Indirect jobs
NA	Not Applicable

Full-Time Equivalent Jobs - One FTE is a 35-hour or more work week.

<u>**Part-Time employees**</u> - When calculating FTE's, part-time employees should be combined (i.e. 2 part-time employees that each work 17.5 hours equals one FTE)

Jobs at Time of Loan/Investment

(Column AF)

Report the number of <u>full-time equivalent (FTE)</u> jobs in the business at the time the project was originated.

Validations:

- Conditionally required if Purpose = Business or Micro
- **Reject if Purpose is Real Estate or Other** Exclude construction jobs
- If the QALICB is a single-purpose entity (SPE) created by an operating business to lease back property to that parent business, report jobs for the parent business.

Projected Jobs to Be Created - Construction

Projected Jobs (Construction)

Report the number of construction jobs projected to be created due to this financing.

Validations:

- Conditionally required if <u>Purpose</u> = any Real Estate option
- Exclude induced jobs
- Include direct and indirect jobs
- The number of jobs should not change after the transaction's initial year of being reported
- Values must be entered for either the three Projected Jobs fields or the three Actual Job fields in the Project Outcomes section. User may enter a "0" in this field if it does not apply.

Response must be numeric

Projected Full-time Equivalent (FTE) Jobs to Be Created or Retained at Businesses Financed

Projected Permanent Jobs (Financed)

(Column AG)

Report the number of permanent <u>full-time equivalent (FTE)</u> jobs projected (at date originated) to be created or retained in the business due to this financing.

Validations:

- Conditionally required if <u>Purpose</u> = BUSINESS or MICRO
- Exclude construction and induced FTE jobs
- Include direct and indirect jobs
- Part-time jobs must be combined into full-time equivalent jobs.
- Created jobs are jobs that did not exist before NMTC financing.
- Retained jobs existed before NMTC financing.
- The number of jobs should not change after the transaction's initial year of being reported
- Values must be entered for either the three Projected Jobs fields or the three Actual Job fields in the Project Outcomes section. User may enter a "0" in this field if it does not apply.

Response must be numeric

(Column AH)

Projected Permanent Jobs to Be Created at Tenant Businesses

Projected Permanent Jobs (Tenant)

(Column AI)

Report the number of <u>full-time equivalent (FTE)</u> jobs projected to be created in businesses located at the property financed.

Validations:

- Optional field
- <u>Purpose</u> must = any Real Estate option
- Exclude construction and induced jobs
- Include direct and indirect jobs
- The number of jobs should not change after the transaction's initial year of being reported
- Values must be entered for either the three Projected Jobs fields or the three Actual Job fields in the Project Outcomes section. User may enter a "0" in this field if it does not apply.

Response must be numeric

Actual Full-time Equivalent (FTE) Jobs Created or Retained at Businesses Financed (Column AJ)

Actual Jobs Created (Financed)

Report the cumulative number of <u>full-time equivalent (FTE)</u> jobs created or retained in the business due to this financing.

Validations:

- Conditionally required if <u>Purpose</u> = BUSINESS or MICRO
- Exclude construction and induced jobs
- Include direct and indirect jobs
- Part-time jobs must be combined into full-time equivalent jobs.
- Created jobs did not exist before NMTC financing.
- Retained jobs existed before NMTC finacing.
- Values must be entered for either the three Projected Jobs fields or the three Actual Job fields in the Project Outcomes section. Note that you will not be able to change the Actual Jobs information once it is entered. This field can be left blank and filled out in the future if all projected job fields are filled out. This field must be reported within 36 months of origination. Please submit a service request if previously entered values need to be updated.

Actual Jobs Created (Construction)

Report the cumulative number of construction jobs created due to this financing.

Validations:

- Conditionally required if <u>Purpose</u> = any Real Estate option
- Exclude induced jobs
- Include direct and indirect jobs
- Values must be entered for either the three Projected Jobs fields or the three Actual Job fields in the Project Outcomes section. Note that you will not be able to change the Actual Jobs information once it is entered. This field can be left blank and filled out in the future if all projected job fields are filled out. Please submit a service request if previously entered values need to be updated.

Response must be numeric

Actual Jobs to Be Created at Tenant Businesses

(Column AL)

Actual Jobs Created (Tenant)

Report the cumulative number of <u>full-time equivalent (FTE)</u> jobs created in businesses located at the property financed.

Validations:

- Optional field
- <u>Purpose</u> must = any Real Estate option
- Exclude construction and induced jobs
- Include direct and indirect jobs
- Values must be entered for either the three Projected Jobs fields or the three Actual Job fields in the Project Outcomes section. Note that you will not be able to change the Actual Jobs information once it is entered. This field can be left blank and filled out in the future if all projected job fields are filled out. Please submit a service request if previously entered values need to be updated.

Response must be numeric

(Column AK)

Source of Job Estimates

(Column AM)

Choose one of the pre-defined values below and report the source of the job estimates reported.

Validations:

- Conditionally required if <u>Purpose</u> = BUSINESS, MICRO, or any Real Estate option
- Please select one of the following:

NEWFINANCING	New hires that the project business expects to be able to make as a result of the new financing	
WAGEDATA	Estimates based on state or local wage data and projected wage and salary expenditures attributable to project financing	
ECONOMICIMPACT	Estimates based on economic impact modeling systems such as IMPLAN, RIMSII, or REMI	
RULEOFTHUMB	Estimates based on developers "rules of thumb" about jobs created by type of business and square-footage built.	
OTHER	Other – Please provide further explanation in Source of Job Estimates – Other	
NA	Not Applicable	
	Response must be text	

Source of Job Estimates – Other

(Column AN)

Provide further explanation for what the source of job estimates is.

Validations:

• Conditionally required if <u>Source of Job Estimates</u> = OTHER

Response must be text

Job Quality Measures

Select all measures that apply to the projected or actual jobs associated with this project investment.

Validation:

• Conditionally required if Purpose = BUSINESS, MICRO and projected or actual jobs were reported.

Select all that apply:

Livable wage	Classification based on third party method to analyze employee earnings necessary to meet a family's basic needs and maintain self-sufficiency based on regional data.
Health insurance	A health care plan is offered with employer contributions.
Paid leave	Paid leave is compensation for employee time off for sick leave, vacation and compensatory time.
Career advancement & training	Company offers formal training program to employees or reimburses them for outside training or credentials.
Retirement plan	A retirement plan such as 401(K) or Roth IRA with an employer match.
Profit sharing/stock options	Offers a profit sharing plan or employee stock option plan.
NA	Not Applicable

Identify Accessible Jobs Measure

Choose one of the pre-defined measures below that best describes the majority of jobs that are projected by the Applicant's borrowers or investees to be available or accessible to: Low-Income Persons, residents of Low-Income Community or people who face other barriers to employment.

Validation:

• Conditionally required if Purpose = BUSINESS, MICRO and projected or actual jobs were reported.

Select one of the measures

Number of Low-Income persons	As defined in the NMTC Allocation Application, a Low- Income person is "Any individual having an income, adjusted for family size, of not more than: (1) For metropolitan areas, 80 percent of the area median family income; and (2) For non- metropolitan areas, the greater of (a) 80 percent of the area median family income or (b) 80 percent of the statewide non- metropolitan area median family income."
Number of Low-Income Community residents	As stated in the NTMC Allocation Application, a Low-Income Community is "Under IRC §45D(e)(1), any population census tract if: (1) The poverty rate for such tract is at least 20 percent, or (2) (a) In the case of a tract not located within a metropolitan area, the median family income for such tract does not exceed 80 percent of statewide median family income, or (b) in the case of a tract located within a metropolitan area, the median family income for such tract does not exceed 80 percent of the greater of statewide median family income or the metropolitan area median family income. With respect to IRC §45D(e)(1)(B), possession-wide median family income shall be used (in lieu of statewide income) in assessing the status of census tracts located within a possession of the United States. Under IRC §45D(e)(2), Targeted Populations will also be treated as Low-Income Communities. See IRS Notice 2006-60. Under IRC §45D(e)(3), in the case of an area that is not tracted for population census tracts, the equivalent county divisions (as defined by the Bureau of the Census for purposes of determining poverty areas) shall be used for purposes of defining poverty rates and median family incomes. See IRC §45D(e) (e) for additional criteria."
Number of people with employment barriers	Examples include job applicants with lower levels of formal education, longer terms of unemployment, limited language proficiency, displaced workers, formerly incarcerated persons, etc.
NA	Not applicable

Number of Accessible Jobs

Provide number of accessible jobs associated with accessible jobs measure selected above.

Validation:

- Conditionally required if Accessible Jobs Measures is not 'NA'.
- Report within 36 months of loan origination

Response must be numeric

Square Feet of Real Estate – Manufacturing

Square Feet of Real Estate – Manufacture

Report the total number of gross square feet of manufacturing space that are expected to be constructed, rehabilitated, or acquired with funding from the transaction.

Validations:

Mandatory Field .

Response must be numeric

Square Feet of Real Estate – Office

Report the total number of gross square feet of office space that are expected to be constructed, rehabilitated, or acquired with funding from the transaction.

Validations:

Conditionally required when Purpose = Real Estate and QLIC Type = QALICB

Response must be numeric

Square Feet of Real Estate – Retail

Report the total number of gross square feet of retail space that are expected to be constructed, rehabilitated, or acquired with funding from the transaction.

Validations:

Conditionally required when Purpose = Real Estate and QLIC Type = QALICB

Response must be numeric

79 | Page

(Column AP)

(Column AO)

(Column AQ)

Housing Units – Sale

Compliance Check

Report the number of for-sale housing units to be constructed, rehabilitated, or acquired with funding from the transaction.

Validations:

• Conditionally required when Purpose = Real Estate and QLIC Type = QALICB Housing Units – Sale must be greater than or equal to <u>Affordable Housing Units - Sale</u>

Response must be numeric

(Column AS)

Housing Units – Rental

Compliance Check

Report the number of rental housing units to be constructed, rehabilitated, or acquired with funding from the transaction.

Validations:

• Conditionally required when Purpose = Real Estate and QLIC Type = QALICB Housing Units – Rental must be greater than or equal to <u>Affordable Housing Units - Rental</u>

Response must be numeric

Affordable Housing Units – Sale

Compliance Check

Of the total Housing Units - Sale to be constructed, rehabilitated, or acquired with funding from the transaction, report the number that are projected to be affordable housing units

Validations:

• Conditionally required when Purpose = Real Estate and QLIC Type = QALICB

Response must be numeric

(Column AR)

(Column AT)

Affordable Housing Units – Rental

Compliance Check

Of the total Housing Units - Rental to be constructed, rehabilitated, or acquired with funding from the transaction, report the number that are projected to be affordable housing units.

Validations:

• Conditionally required when Purpose = Real Estate and QLIC Type = QALICB

Response must be numeric

Community Facility

Report whether the project financed is a community facility.

Validations:

• Conditionally required when Purpose = Real Estate and QLIC Type = QALICB

Response must be YES, NO, or Don't Know

Capacity of Educational Community Facility

Capacity of Educational Community

If the project financed includes an educational facility, report the number of student seats available in the school. If not, report 0.

Validations:

• Conditionally required if <u>Community Facility</u> = YES

Response must be numeric

(Column AX)

Capacity of Childcare Community Facility

If the project financed includes a childcare facility, report the number of childcare slots available. If not, report 0.

Validations:

• Conditionally required if <u>Community Facility</u> = YES

Response must be numeric

(Column AV)

or Don't Vr

(Column AW)

(Column AU)

Capacity of Healthcare Community Facility

Capacity of Healthcare Community

If the project financed includes a healthcare facility, report the projected number of visits per year. If not, report 0.

Validations:

• Conditionally required if <u>Community Facility</u> = YES

Response must be numeric

Capacity of Arts Center Community Facility

(Column AZ)

Capacity of Arts Center Community

If the project financed includes an arts center, report the capacity of the arts center (i.e. if the project is a theater, report the seating capacity). If not, report 0.

Validations:

• Conditionally required if <u>Community Facility</u> = YES

Response must be numeric

Number of People Served by Commercial Goods or Services

Report the number of people (e.g. customers, clients, patients, students, etc.) served by commercial goods or services as a result of NMTC financing per year. Include investments that provide access to retail, grocery stores, farmer's markets, entertainment, pharmacies, etc.

Validations:

- Conditionally required if QLICI Type = QALICB
- Report within 36 months of loan origination

Response must be numeric

(Column AY)

Number of People Served by Community Goods or Services

Report the number of people (e.g. clients, patients, students, visitors, attendees, etc.) served by community goods or services as a result of NMTC financing per year. Include investments in community goods or services such as food pantries, healthcare, social services, educational, cultural, etc.

Validations:

- Conditionally required if QLICI Type = QALICB
- Report within 36 months of loan origination

Response must be numeric

Number of Households Served by Infrastructure Services

Report the number of households served by infrastructure services as a result of NMTC financing. Include investments in broadband technologies, water and sewer services, and public and private transportation services.

Validations:

- Conditionally required if QLICI Type = QALICB
- Report within 36 months of Loan Origination

Identify Environmental Restoration and/or Sustainability Outcome Measure

Choose one of the pre-defined measures below that best quantifies the environmental restoration and/or sustainability outcome achieved as a result of the NMTC investment. Include financing for energy conservation, renewable energy generation, land or water area restoration or conservation, brownfield clean-up, forestry, fisheries, etc.

Validations:

- Conditionally required if QLICI Type = QALICB
- Report within 36 months of Loan Origination

Select one of the measures

MBTU energy saved / conserved	Estimated energy (MBTUs) conserved as a result of the investment. (Conversions: 1 Kilowatt = 3.412 MBTUs, 1 gallon diesel fuel = 0.139 MBTUs, 1 gallon gasoline = 0.124 MBTUs).	
MWh renewable energy produced	Number of megawatts of renewable energy generated as a result of the investment.	
Acres	Number of acres or square footage or square miles conserved or restored (e.g. brownfield restoration, forest lands in trust, water area restoration or	
Square footage	conservation such as fisheries) as a result of the investment.	
Square miles		
Gallons of water diverted from waste stream	Gallons of water not used or treated as a result of the investment.	
NA	Not Applicable	

Quantify Environmental Restoration and/or Sustainability Outcome

Report numeric value associated with the environmental restoration and/or sustainability outcome measure selected above.

Validations:

- Conditionally required if Identify Environmental Restoration and/or Sustainability Outcome Measure is not 'NA'
- Report within 36 months of Loan Origination

QALICB Type

(Column BA)

Compliance Check

Choose one of the pre-defined values below and report the QALICB type that describes the investee/borrower.

Validations:

• Conditionally required if <u>QLICI Type</u> = QALICB

Please select one of the following:

RE	Real Estate QALICB	
NRE	Non-Real Estate QALICB Special Purpose Entity QALICB	
SPE		

QALICB TYPE GUIDANCE

Real Estate QALICB: Financing provided to a Real Estate QALICB refers to entities whose predominant business activity (e.g. more than 50 percent of gross income) is the development (including construction of new facilities and rehabilitation/enhancement of existing facilities), management, or leasing of real estate that will be sold or leased to third parties.

Non-Real Estate QALICB: Transactions with QALICBs whose predominant business activity includes all other types of business activities other than those listed above should be classified as Non-Real Estate QALICBs regardless of: 1) how the business intends to use the proceeds of the transaction; or 2) whether the business intends to use any real estate owned as collateral for a loan.

Special Purpose Entity QALICB: Loans or investments made to a special purpose entity that is controlled by or under common control with an Operating Business, and that was set up specifically to lease the property back to the Operating Business such that the Operating Business is the principal user of the property, must be classified as a Special Purpose Entity QALICB. An Operating Business is considered the principal user of the QALICB's property if it is the occupant of a majority (i.e., greater than 50%) of the rentable square footage of the QALICB's property. The QALICB may lease the balance of its property to one or more third parties. The term "Operating Business" is defined in the glossary of the 2014 MTC Allocation Application.

NMTC Eligibility Criteria

Compliance Check

Choose one of the pre-defined values below and report which geographic criteria qualifies this transaction as a NMTC eligible transaction.

Validations:

• Mandatory field

Please select one of the following:

TARGETAREA	CDFI Fund approved target area or other area (can only be selected if <u>Date Originated</u> is prior to 12/31/2012)	
TARGETPOP	Targeted Population	
TRACTS	Tracts with low population	
HIGHMIGRATION	High migration rural county	
2006-2010ACS	American Community Survey 2006-2010 – May apply to QLICIs closed between May 1, 2012 and October 31, 2018.	
2011-2015ACS	American Community Survey 2011-2015 – May apply to QLICIs closed between and including October 31, 2017 and October 31, 2018. Exclusively applies to QLICIs closed on or after November 1, 2018.	

Related Entity

(Column BC)

Compliance Check

Report whether the investee (entity receiving the financing) is a related entity as defined under the applicable allocation agreement.

Validations:

• Mandatory field

Response must be **YES** or **NO**

(Column BB)

Upfront Fees to Investors or Investor Affiliates

(Column BD)

Report the dollar amount of upfront sources of compensation and fees paid to investors or investor Affiliates.

Validations:

- Mandatory field
- Include any and all fees or revenue charged prior to or during the close of the QLICI transaction (i.e. origination fees, placement fees, sub-allocation fees, syndication fees, etc.).
- This includes any fees or revenue charged before the QEI is made.
- An upfront fee or revenue is a one-time charge and is not recurring.
- Exclude transaction costs (e.g. legal, financial modeling/projections, audit, tax preparation, and accounting expenses).
- Fees should be in dollar amounts.

Response must be numeric

Upfront Fees to the CDE or CDE Affiliate

(Column BE)

Report the dollar amount of upfront sources of compensation and fees paid to CDE or CDE Affiliates.

Validations:

• Mandatory field

- Include any and all fees or revenue charged prior to or during the close of the QLICI transaction (e.g. placement fees, sub-allocation fees, syndication fees, etc.). This includes any fees or revenue charged before the QEI is made.
- Do not include any amounts reported in "Total QEI Proceeds Retained by the CDE or CDE Affiliate."
- An upfront fee or revenue is a one-time charge and is not recurring.
- Exclude transaction costs (e.g. legal, financial modeling/projections, audit, tax preparation, and accounting expenses).
- Fees should be in dollar amounts.

Upfront Fees to Unaffiliated Third Parties

(Column BF)

Report the dollar amount of upfront sources of compensation and fees paid to unaffiliated third parties.

Validations:

- Mandatory field
- Include all fees or revenue charged prior to or during the close of the QLICI transaction (e.g. assistance with Allocation Application, identifying/underwriting transactions, managing a portfolio of QLICIs, Allocation Agreement compliance, etc.).
- This includes any fees or revenue charged before the QEI is made.
- Exclude transaction costs (e.g. legal, financial modeling/projections, audit, tax preparation, and accounting expenses).
- An upfront fee or revenue is a one-time charge and is not recurring.
- Fees should be in dollar amounts.

Response must be numeric

Ongoing Fees Paid to Investors or Investor Affiliates

(Column BG)

Report the dollar amount of ongoing sources of compensation and fees paid to investor or investor Affiliates.

Validations:

• Mandatory field

- Include any and all revenue collected throughout the allocation compliance period (i.e. asset management fees, compliance fees, interest rate spread, loan servicing, etc.)
- Exclude transaction costs (e.g. legal, audit, tax preparation, and accounting expenses).
- Exclude any ordinary interest or dividend payments passed through to investors.
- An ongoing fee is charged after the QLICI is closed and during the seven year compliance period.
- Applicants should report the total, in aggregate, that will be charged over the seven year compliance period.
- Fees should be in dollar amounts.

Ongoing Fees to the CDE or CDE Affiliate

Report the dollar amount of ongoing sources of compensation and fees paid to the CDE or CDE Affiliate.

Validations:

- Mandatory field
- Include any and all fees or revenue collected throughout the allocation compliance period (e.g. asset management fees, compliance fees, interest rate spread, loan servicing fees, Allocation Agreement compliance, etc.).
- Exclude transaction costs (e.g. legal, audit, tax preparation, and accounting expenses).
- Exclude any ordinary interest or dividend payments passed through to investors. An ongoing fee or revenue is charged after the QLICI transaction is closed and during the seven year compliance period.
- Applicants should report the total, in aggregate, that will be charged over the seven year compliance period.
- Fees should be in dollar amounts.

Response must be numeric

Ongoing Fees to Unaffiliated Third Parties

(Column BI)

Report the dollar amount of ongoing sources of compensation and fees paid to unaffiliated third parties.

Validations:

• Mandatory field

- Include any and all revenue collected throughout the allocation compliance period (e.g. asset management fees, compliance fees, loan servicing, Allocation Agreement compliance, etc.).
- Exclude transaction costs (e.g. legal, audit, tax preparation, and accounting expenses).
- An ongoing fee or revenue is charged after the QLICI transaction is closed and during the seven year compliance period.
- Applicants should report the total, in aggregate, that will be charged over the seven year compliance period.
- Fees should be in dollar amounts.

Total QEI Proceeds Retained by the CDE or CDE Affiliate

(Column BJ)

Report the total dollar amount of the QEI proceeds retained by the CDE prior to the QLICI being made.

Validations:

- Mandatory field
- QEI proceeds retained by the CDE plus Amount of the QLICI should equal the total QEI
- Do not include any amounts included in "Upfront Fees to the CDE or CDE Affiliate"
- Fees should be in dollar amounts.

Response must be numeric

Back-end Fees to Investors or Investor Affiliates (Column BK)

Report the amount of back-end sources of compensation and fees paid to investors or investor Affiliates.

Validations:

- Mandatory field
- Include any and all revenue collected at the end of or after the seven year compliance period (e.g. success, residuals, exit fees, carried interest, etc.).
- Exclude transaction costs (e.g. legal, audit, tax preparation, and accounting expenses associated with exiting an NMTC transaction).
- A back-end fee or revenue is a one-time charge and not recurring.
- Fees should be in dollar amounts.

Response must be numeric

Back-end to CDE or CDE Affiliates

Report the dollar amount of back-end sources of compensation and fees paid to CDE or CDE Affiliates.

Validations:

- Mandatory field
- Include any and all revenue collected at the end of or after the seven year compliance period (e.g. success, residuals, exit fees, carried interest, Allocation Agreement compliance, etc.).
- Exclude transaction costs (e.g. legal, audit, tax preparation, and accounting expenses associated with exiting an NMTC transaction).
- A backend fee or revenue is a one-time charge and not recurring.
- Fees should be in dollar amounts.

Response must be numeric

(Column BL)

mates.

Back-end Fees to Unaffiliated Third Parties

(Column BM)

Report the dollar amount of back-end sources of compensation and fees paid to unaffiliated third parties.

Validations:

- Mandatory field
- Include any and all revenue collected at the end of or after the seven year compliance period (e.g. success, residuals, exit fees, Allocation Agreement compliance, etc.) except for transaction costs.
- Exclude transaction costs (e.g. legal, financial modeling/projections, audit, tax preparation, and accounting expenses associated with exiting an NMTC transaction).
- A backend fee or revenue is a one-time charge and not recurring.
- Fees should be in dollar amounts.

Response must be numeric

(Column BN)

Upfront Transaction Costs

Report the dollar amount of upfront transaction costs..

Validations:

- Mandatory field
- Include any and all transaction costs collected prior to or during the close of the QLICI transaction (e.g. legal, financial modeling/projections, audit, tax preparation, and accounting expenses associated with closing an NMTC transaction).
- Fees should be in dollar amount.

Response must be numeric

(Column BO)

Ongoing Transaction Costs

Report the dollar amount of ongoing transaction costs.

Validations:

- Mandatory field
- Include any and all transaction costs collected after the QLICI transaction is closed and during the seven year compliance period (e.g. legal, audit, tax preparation, and accounting expenses).
- Applicants should report the total, in aggregate, that will be charged over the seven year compliance period.
- Fees should be in dollar amounts.

Back-end Transaction Costs

Report the dollar amount of back-end transaction costs.

Validations:

- Mandatory field
- Include any and all transaction costs collected at the end of or after the seven year compliance period (e.g. legal, audit, tax preparation, and accounting expenses associated with exiting an NMTC transaction).
- Fees should be in dollar amounts.

Response must be numeric

(Column #)

Below Market Interest Rate at Origination

Compliance Check

Report whether the project had a below market interest rate at origination.

Validations:

• Mandatory field

Response must be **YES** or **NO**

(Column #)

Blended Interest Rate at Origination

Compliance Check

Report the blended interest rate in effect at origination.

Validations:

- Conditionally required if <u>Below Market Interest Rate at Origination</u> = YES
- When calculating the blended interest rate, users may treat equity investments as 0% interest loans
- Response must be > 0 AND < 100
- Enter the percentage as a whole number (i.e. if the Blended Interest Rate is 2%, enter 2.0)

Response must be numeric up to 3 decimal places

(Column BP)

93 | Page

Comparable Blended Interest Rate at Origination

(Column #)

Report the comparable market rate at origination that the Allocatee used as a benchmark to determine that the project has a below market interest rate.

Validations:

- Conditionally required if <u>Below Market Interest Rate at Origination</u> = YES
- Enter the percentage as a whole number (i.e. if the Blended Interest Rate is 2%, enter 2.0)
- Comparable Blended Interest Rate at Origination **must** be greater than <u>Blended Interest Rate at</u> <u>Origination</u> AND <=100

Response must be numeric up to 3 decimal places

Lower than Standard Origination Fees	(Column BT)
Compliance Check	
Report whether the project has lower than standard origination fees.	
Validations:	
Mandatory field	
	Response must be YES or NO

Standard Origination Fees (Project)

Report the comparable market origination fees that the Allocatee used as benchmark to determine that the project has lower than standard origination fees.

Validations:

- Conditionally required if <u>Lower than Standard Origination Fees</u> = YES
- Value must be > 0 and <= Total Original Loan Amount (at Project level)

Response must be in dollars up to 3 decimal places

Higher than Standard Loan to Value Ratio

Compliance Check

Report whether the project has a higher than standard loan to value ratio.

Validations:

• Mandatory field

Standard Loan to Value Ratio

Report the comparable market loan to value ratio that the Allocatee used as benchmark to determine that the project has higher than standard loan to value ratio.

Validations:

- Conditionally required if <u>Higher than Standard Loan to Value Ratio</u> = YES
- Enter the percentage as a whole number (i.e. if 2%, enter 2.0)
- Value must be > 0 AND less than the Loan-to-Value Ratio

Response must be numeric up to 3 decimal places

(Column BW)

Response must be YES or NO

(Column BU)

(Column BV)

More Flexible Borrower Credit Standards	(Column BX)
Compliance Check	
Report whether the project has more flexible borrower credit standards.	
Validations:	
Mandatory field	
Response mu	st be YES or NO
Lower than Standard Debt Service Coverage Ratio	(Column BY)
Lower than Standard Debt Service Ratio	
Compliance Check	
Report whether the project has a lower than standard debt service coverage ratio.	
Validations:	
Mandatory field	
Response mu	st be YES or NO

Standard Debt Service Coverage Ratio	(Column BZ)
Report the comparable market debt service coverage ratio that the Allocatee used as benchmark to deter project has a lower than standard debt service coverage ratio.	rmine that the
Validations:	
 Conditionally required if Lower than Standard Debt Service Coverage Ratio = YH Must be expressed as a ratio (e.g. if response is 150%, enter 1.5) Value must be greater than the Projected Debt Service Coverage Ratio AND <= 5 	ES
Response must be numeric up to	3 decimal places

Lower than Standard Loan Loss Reserve Requirement

Lower than Standard Loan Loss Req

Compliance Check

Report whether the project has a lower than standard loan loss reserve requirement.

Validations:

Mandatory field

Response must be **YES** or **NO**

Standard Loan Loss Reserve Requirement

Report the comparable standard loan loss reserve requirement that the Allocatee used as benchmark to determine that the project has a lower than standard debt service coverage ratio.

Validations:

- **Conditionally required if Lower than Standard Loan Loss Reserve Requirement = YES**
- Enter the percentage as a whole number (i.e. if 25%, enter 25.0)
- Value must be greater than the Loan-Loss-Reserve Requirement AND <= 100

Response must be numeric up to 3 decimal places

Poverty Rates Greater than 25% but less than or equal to 30% *Poverty Rates Greater* > 25% *and* < 30%(Column CC)

Compliance Check

Poverty Rates Greater than 25% but less than or equal to 30%.

Validations:

Mandatory field

Response must be YES, NO or NA

(Column CD)

Poverty Rates Greater than 30%

Compliance Check

Poverty Rates Greater than 30%

Validations:

Mandatory field

Response must be YES, NO or NA

97 | Page

(Column CB)

(Column CA)

Median Income Less than or Equal to 60% of Area Median Income

Median Income Rates \leq 60% *of Area Median Income*

(Column CE)

Compliance Check

If located within a non-metropolitan area, median family income does not exceed 60% of statewide median family income or if located within a metropolitan area, median family income does not exceed 60% of the statewide median family income or the metropolitan area median family income.

Validations:

• Mandatory field

Response must be YES, NO or NA

Median Income Greater than 60% of Area Median Income but less than 70%

Median Income 60-70% Area Median Income

(Column CF)

Compliance Check

If located within a non-metropolitan area, median family income is greater than 60% but less than 70% of statewide median family income or if located within a metropolitan area, median family income greater than 60% but less than or equal to 70% of the statewide median family income or the metropolitan area median family income.

Validations:

• Mandatory field

Response must be YES, NO or NA

Unemployment rates equal to or greater than 1.25 but less than 1.5 times the national average

Unemployment rates 1.25 – 1.5 Nation AVG

Compliance Check

Unemployment rates equal to or greater than 1.25 but less than 1.5 times the national average.

Validations:

Mandatory field •

Response must be YES, NO or NA

Unemployment rates at least 1.5 times the national average

Unemployment rates equal 1.5X national average

Compliance Check

Unemployment rates at least 1.5 times the national average.

Validations:

Mandatory field

Response must be YES, NO or NA

Designated for Redevelopment

Compliance Check

Designated for redevelopment by a governmental agency.

Validations:

Mandatory field

Response must be YES, NO or NA

Designated EZ, EC, or RC

Compliance Check

Federally designated Empowerment Zone, Enterprise Communities, or Renewal Communities.

Validations:

Mandatory field

Response must be YES, NO or NA

(Column CI)

(Column CJ)

(Column CG)

(Column CH)

SBA Designated HUB Zone

Compliance Check

U.S. Small Business Administration (SBA) designated HUB Zones, to the extent that the QLICI's will support businesses that obtain HUB Zone certification from the SBA.

Validations:

- Mandatory field
- <u>Round 1 and Round 2 Allocatees</u> For a project to qualify as an eligible AHD under this criterion, the project must only be located in an SBA designated HUB Zone.
- <u>Round 3, Allocatees and all Allocatees thereafter</u> For a project to qualify as an eligible AHD under this criteria, the project must be located in an SBA designated HUB Zone and the QLICIs support businesses that obtain HUB Zone certification from the SBA.

Response must be YES, NO or NA

Designated Native American or Alaska Native Area, Hawaiian Homeland, or Redevelopment Area by Tribe or Other Authority

Designated Native American

(Column CL)

Compliance Check

Federally designated as Native American or Alaskan areas, Hawaiian Homelands, or redevelopment areas by the appropriate tribal or other authority.

Validations:

• Mandatory field

Response must be YES, NO or NA

Brownfield Redevelopment Area

Compliance Check

Federally designated Brownfields redevelopment areas.

Validations:

• Mandatory field

Response must be YES, NO or NA

(Column CK)

(Column CM)

Encompassed by HOPE VI Redevelopment Plan

(Column CN)

Compliance Check

Validations:

• Mandatory field

Response must be YES, NO or NA

Located in a Hot Zone

(Column CO)

Compliance Check

Located in a Hot Zone. This is defined as geographic areas designated by the Fund as having greater levels of economic distress.

Validations:

- Mandatory field
- Must be NO or NA if Date Originated is after 12/31/12

Response must be **YES**, **NO** or **NA**

Appalachian Regional Commission or Delta Regional Authority

Appalachian Commission/Delta Authority

(Column CP)

Compliance Check

Areas designated as distressed by the Appalachian Regional Commission or Delta Regional Authority.

Validations:

• Mandatory field

Response must be YES, NO or NA

Colonias

Compliance Check

Areas as designated by the U.S. Department of Housing and Urban Development.

Validations:

• Mandatory field

Response must be YES, NO or NA

(Column CR)

Medically Underserved Area

Compliance Check

Federally designated medically underserved areas, to the extent that QLICI activities will support health related services.

Validations:

• Mandatory field

Response must be YES, NO or NA

TIF District or Enterprise Zone Program

Compliance Check

Federally designated Opportunity Zones, Promise Zones, Impacted Coal Counties, base realignment and closure areas, State enterprise zone programs, or other similar state/local programs targeted towards particularly economically distressed communities.

Validations:

- Mandatory field
- TIF District or Enterprise Zone Program ≠ <u>Designated for Redevelopment</u>

Response must be YES, NO or NA

 $(Column \ CQ)$

(Column CS)

High Migration Rural County

Compliance Check

Validations:

• Mandatory field

Response must be YES, NO or NA

Non-Metropolitan Census Tract

Compliance Check

Validations:

Mandatory field

Response must be YES, NO or NA

FEMA (Column CV) Compliance Check Counties for which the Federal Emergency Management Agency (FEMA) has (a) issues a "major disaster declaration" since July 15, 2005; and (b) made a determination that such County is eligible for both "individual and public assistance;" provided that, for areas not located within the GO Zone, the initial project investment was made within 24 months (or as specified by the Allocation Agreement) of the disaster declaration. Validations: • Mandatory field

Response must be YES, NO or NA

(Column CT)

(Column CU)

TAA Program

Compliance Check

Businesses certified by the Department of Commerce as eligible for assistance under the Trade Adjustment Assistance for Firms (TAA) Program.

Validations:

• Mandatory field

Response must be YES, NO or NA

Food Desert

(Column CX)

Compliance Check

A low-income census tract where a substantial number or share of residents has low access to a supermarket or large grocery store. Census tracts qualify as food deserts if they meet low-income and low-access thresholds established by the USDA and can be found using the Food Access Research Atlas at <u>http://www.ers.usda.gov/data-products/food-access-research-atlas.aspx</u>. **Note:** This option may only be selected to the extent QLICI activities will increase access to healthy food.

Validations:

• Mandatory field

Response must be YES, NO or NA

(Column CW)

Targeted Populations

Compliance Check

As permitted by IRS and related CDFI Fund guidance materials, projects serving Targeted Populations to the extent that: (a) such projects are 60 percent owned by Low-Income Persons (LIPs); or (b) at least 60 percent of employees are LIPs; or (c) at least 60 percent of customers are LIPs.

Validations:

• Mandatory field

Response must be YES, NO or NA

Other Areas of Higher Distress

(Column CZ)

Compliance Check

Report any responses applicable to the transaction in the same text as appears in the Allocation Agreement. In addition to the Standard List outlined above, some Allocations may have additional targeted areas approved in their Allocation Agreement.

Validations:

• Mandatory field

Response must be YES, NO or NA

(Column CY)

TLR Address

The CDFI Fund requires that Organizations confirm that all addresses are geocodable with a new Esri verification process. If users enter an incorrect address, the new ESRI address verification process will send an

error message informing users of the address accuracy score and a possible alternative to the entered address. Users will be required to correct and re-enter the address or an alternative location indicator. (Please see image below.)

Error Row	Unique ID	Error Message	Field	Actions
6	/	Invalid Investee Address - please check the Address and try again score: 96.34000000000003	Investee Street Address Line 1 3335 Landingview Road Investee City Lilburn Investee State GA Investee Zip Code 21044	Update Field Remove Row
7		Invalid Project Address: If the address is correct, please update the address to exactly match the ESRI result. If the ESRI returned address is not desired, please use a different address or replace it with just the XY coordinates. Address: 12221 Little Patuxent Pkwy, Columbia, MD, 21044	Project Street Address Line 1 12221 Little Patuxent Parkw Project City Columbia Project State TX Project Zip Code 21044	Update Field Remove Row

X,Y Coordinates – specify an exact geographic location using longitude and latitude. X,Y Coordinates should not be rounded, and AMIS requires that both the coordinates be reported to five (5) decimal points. The latitude and longitude can be found using a variety of tools such as a GPS, an address locator, or a map-based tool.

Example:

X Coordinate (Longitude, typically displayed as negative for continental US locations): -77.04201

Y Coordinate (Latitude, typically displayed as positive for continental US locations): 38.90397

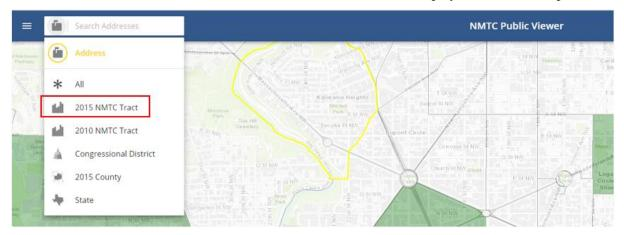
How to find a FIPS code and census tract data:

The CDFI Fund offers the following guidance for obtaining a Federal Information Processing Standard (FIPS) code and/or maps for addresses that cannot be validated in CIMS:

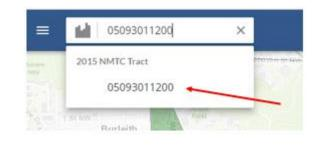
- 1. Log in and open the CDFI Information Mapping System (CIMS) https://www.cdfifund.gov/mapping-system.
- 2. On the CIMS landing page that opens, under the Accessing the Mapping Software section, click on the button that says 'Public.'
- 3. On the next page that opens, choose the button labeled 'NMTC.'
- 4. By default, a map displays with a search box asking for an address—highlighted yellow in the screenshot below.



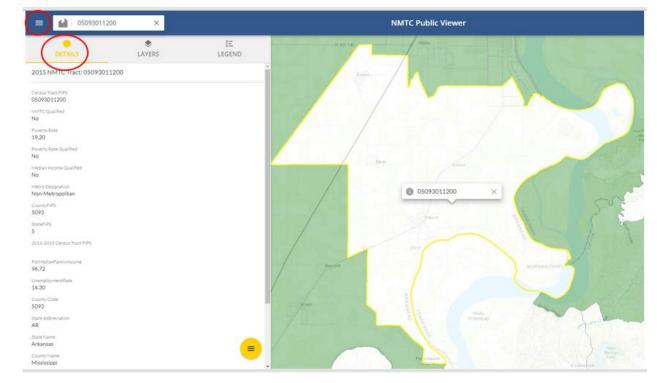
5. Click on the mailbox icon to the left of the search box. This will display a list of search options.



- 6. Select the '2015 NMTC Tract' option and enter the 11 digit FIPS code you are looking for.
- 7. Press "Enter" on your keyboard.
- 8. Select the FIPS code that displays under the search box.



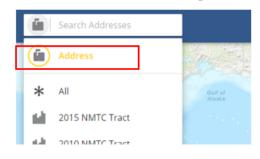
9. CIMS will display a map and characteristics of the selected FIPS. Note that you may need to open the left-hand navigation (three-line icon to the left of the search box) and click on the "Details" tab to see the FIPS' characteristics.



If you don't know the FIPS Code, you can use the Address, County, or State search options to find the FIPS code for a specific area on a map.

A street address will return the most exact location

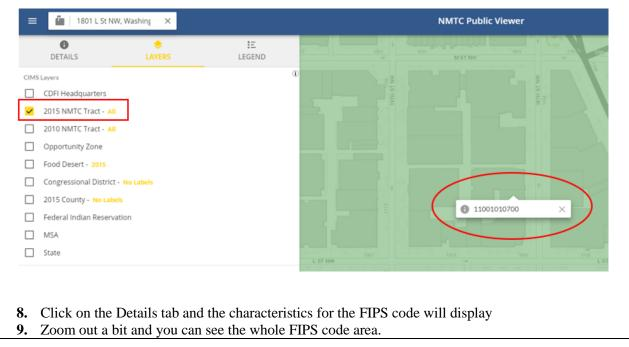
1. Select the Address search option

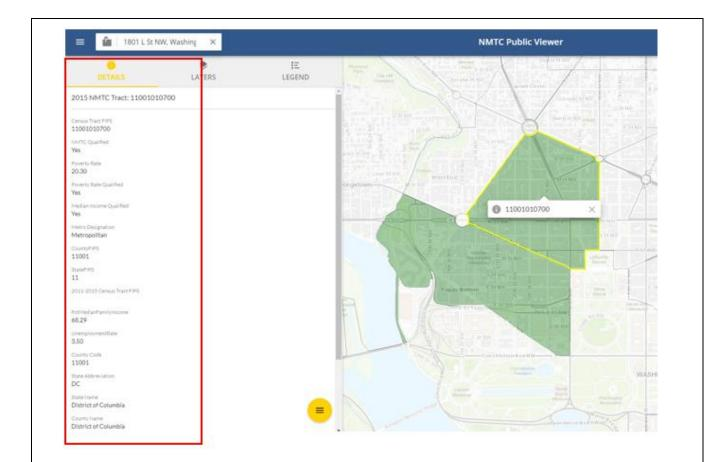


- 2. Enter the full address in one line, for example "1801 L St NW, Washington, DC, 20036"
- 3. Press "Enter" on your keyboard
- 4. Select the Address from the dropdown



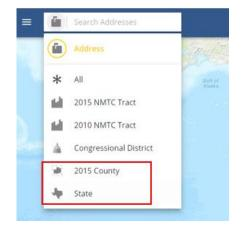
- 5. CIMS will display a map of the specific street location.
- 6. Click on the Layers tab in the left-hand navigation and select the '2015 NMTC Tract' option.
- 7. Right click on the map and you will see the FIPS code.



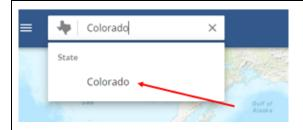


Finally, a county or state can also help you find a FIPS code if you do not have a specific address

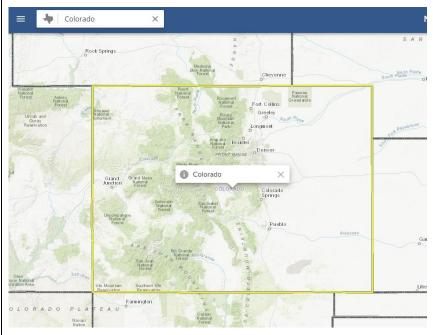
1. Select either the county or state search options



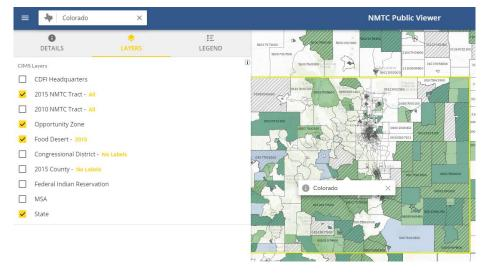
- 2. Enter the name of the county or state
- 3. Press "Enter" on your keyboard
- 4. Select the name from the dropdown



5. CIMS will display a map of the county or state



6. After the map is displayed, use the left navigator and "Layers" tab to identify the characteristics of different tracts.



- 7. Zoom into the map to establish the project's location, using the street grid or other map features as a guide.
- 8. Click on the map to identify the census tract. The FIPS Code will be displayed in the pop-up box. The census tract characteristics will display under the "Details" tab in the left-hand navigation.

= 🖊 Colorado	×		NMTC Public Viev
Census Tract FIPS 08041004800 Vers 08041004800 NMTC Qualified Yes Poverty Rate 14.70 Poverty Rate Qualified Yes Poverty Rate Qualified Yes Metro Designation Metropolitan CountyFIPS 8041 StateFIPS 8 2011-2015 Census Tract FIPS PretMedianFamilyIncome 77.63 UnemploymentRate 8.20 County Code 8041 State Name Colorado County Name El Paso	€ LAYERS	IE LEGEND	
			sult the following guidance: mdAMIS-TrainingManual-AE101.pdf
Project N	lumber		(Column B)
Compliance Check			
Report the proje Investment tab:		each address tha	at was previously input in Project Number column on the Notes-
Validations:			
	•	•	The second seco
			Response must be numeric - up to 8 dig

Multi-CDE Project Number

Report the Multi-CDE Project Number that was assigned to the project. Use the lookup function to identify and report the Multi-CDE Project ID associated with the project.

Validations:

- **Conditionally Required** if the TLR Project that the TLR Address is being entered for is part of a Multi-CDE Project
- Additional guidance can be found in the Multi-CDE section of AMIS
- Response must be a valid project number generated by AMIS under the Multi-CDE Project section
- Use the lookup icon to view a list of Multi-CDE Projects associated with the organization that the TLR Project can be linked to.

Investee Street Address Line 1	Column D)
Compliance Check	
Report the address for the investee/borrower.	
Validations:	
 Field is Mandatory unless one of the following two conditions are met: Investee Longitude and Latitude are populated; OR The Investee State is a US territory—Puerto Rico (PR), America Samoa (AS), Guam Commonwealth of the Northern Mariana Islands (MP) or the United States Virgin Isl which case the Investee Address Line 1 SHOULD NOT be entered. No Post Office Boxes or Rural Routes 	

Response must be text

(Column C)

Investee Street Address Line 2

Report the second line of the investee's street address, if necessary.

Validations:

- Optional Field
- No Post Office Boxes or Rural Routes

Response must be text

(Column F)

Investee City

Compliance Check

Report the investee's city.

Validations:

- Field is Mandatory unless one of the following two conditions are met:
 - Investee Longitude and Latitude are populated; OR
 - The Investee State is a US territory—Puerto Rico (PR), America Samoa (AS), Guam (GU), the Commonwealth of the Northern Mariana Islands (MP) or the United States Virgin Island (VI), in which case the Investee City SHOULD NOT be entered.

Response must be text

Investee State

(Column G)

Compliance Check

Report the two-letter state abbreviation. If the location is one of the following US Territories, include the two-letter abbreviations for that territory—Puerto Rico (PR), America Samoa (AS), Guam (GU), the Commonwealth of the Northern Mariana Islands (MP) or the United States Virgin Island (VI).

Validations:

• Mandatory Field

Response must be text

(Column E)

Investee Zip Code

Compliance Check

Report the five-digit zip code.

Validations:

- Field is Mandatory unless one of the following two conditions are met:
 - o Investee Longitude and Latitude are populated; OR
 - The Investee State is a US territory—Puerto Rico (PR), America Samoa (AS), Guam (GU), the Commonwealth of the Northern Mariana Islands (MP) or the United States Virgin Island (VI), in which case the Investee Zip Code SHOULD NOT be entered.

Response must be numeric

Investee Zip Code +4

Compliance Check

Report the four-digit zip code extension

Validations:

• Optional Field

Response must be numeric

<u>FIPS Code</u> – refers to the 11-digit Federal Information Processing Standards codes. The FIPS Code is a combination of the State, County, and Tract Code. To find a FIPS Code visit: <u>Find FIPS code</u>

The results of the geocode system display as:

When entered into AMIS, FIPS Codes should appear as: 11001010700

Street Address	1801 L ST NW	MSA/MD Code	47894
City Name	WASHINGTON	State Code	11
State Abbreviation	DC	County Code	001
Zip Code	20036	Tract Code	0107.00

As of June 25, 2014, AMIS has updated with the most recent census data. Please use the most current census information when obtaining and reporting FIPS Codes.

(Column H)

(Column I)

Investee FIPS Code

Report the investee's 11-digit FIPS Code.

Validations:

• Optional Field

Response must be numeric

(Column K)

Investee Longitude

Report the Investee Longitude.

Validations:

• Conditionally required if primary address fields are not entered OR if location is within the five U.S. territories (i.e. Puerto Rico (PR), American Samoa (AS), Guam (GU), U.S. Virgin Islands (VI), or Northern Mariana Islands (MP).

Response must be numeric

(Column L)

Investee Latitude

Report the Investee Latitude.

Validations:

• Conditionally required if primary address fields are not entered OR if location is within the five U.S. territories (i.e. Puerto Rico (PR), American Samoa (AS), Guam (GU), U.S. Virgin Islands (VI), or Northern Mariana Islands (MP).

Response must be numeric

Project Street Address Line 1

(Column M)

Compliance Check

Report the location of the business or other real estate for which the loan or investment is being used.

Validations:

- Field is Mandatory unless one of the following two conditions are met:
 - Project Longitude and Latitude are populated; OR
 - The Project State is a US territory—Puerto Rico (PR), America Samoa (AS), Guam (GU), the Commonwealth of the Northern Mariana Islands (MP) or the United States Virgin Island (VI), in which case the Project Street Address Line 1 SHOULD NOT be entered.
- No Post Office Boxes or Rural Routes

Response must be text

(Column J)

Project Street Address Line 2

Report the second line of the project's street address, if necessary.

Validations:

- Optional Field
- No Post Office Boxes or Rural Routes

Response must be text

Project City	(Column O)
Compliance Check	
Report the project's city.	
5	OR co (PR), America Samoa (AS), Guam (GU), the ds (MP) or the United States Virgin Island (VI), in
	Response must be text

(Column N)

Project State

Compliance Check

Report the two-letter state abbreviation. If the location is one of the following US Territories, include the two-letter abbreviations for that territory—Puerto Rico (PR), America Samoa (AS), Guam (GU), the Commonwealth of the Northern Mariana Islands (MP) or the United States Virgin Island (VI).

Validations:

Mandatory Field

Response must be text

(Column Q)

Project Zip Code

Compliance Check

Report the five-digit zip code.

Validations:

- Field is Mandatory unless one of the following two conditions are met:
 - Project Longitude and Latitude are populated; OR
 - The Project State is a US territory—Puerto Rico (PR), America Samoa (AS), Guam (GU), the Commonwealth of the Northern Mariana Islands (MP) or the United States Virgin Island (VI), in which case the Project Zip Code SHOULD NOT be entered.

Response must be numeric

(Column R)

Project Zip Code +4

Compliance Check

Report the four-digit zip code extension

Validations:

• Optional Field

Response must be numeric

(Column P)

Project FIPS Code

Report the project's 11-digit FIPS Code.

Validations:

• Optional Field.

Response must be numeric

(Column T)

Project Longitude

Report the Project Longitude.

Validations:

• Conditionally required if primary address fields are not entered OR if location is within the five U.S. territories (i.e. Puerto Rico (PR), American Samoa (AS), Guam (GU), U.S. Virgin Islands (VI), or Northern Mariana Islands (MP).

Response must be numeric

Project Latitude

Report the Project Latitude.

Validations:

• Conditionally required if primary address fields are not entered OR if location is within the five U.S. territories (i.e. Puerto Rico (PR), American Samoa (AS), Guam (GU), U.S. Virgin Islands (VI), or Northern Mariana Islands (MP).

Response must be numeric

(Column S)

(Column U)

Loan Source and Disbursements

The Loan Source section in AMIS collects data previously reported in the QEI Distribution Report in CIIS. This includes data related to the source of QLICI funds (i.e. QEIs/RQIs used and amount used from each QEI/RQI) and disbursement information (i.e. amount of disbursement(s) and date of disbursement(s)).

Loan Source information is required.

AMIS now allows the users to report Loan Source and Disbursements information via CSV and XML upload.

Various warnings and validations rules are built in to the Loan Source user interface in AMIS to ensure that loan source and disbursement data is entered accurately. In the case that a Loan Source is entered with inconsistent values, the user will not be able to save the data.

TLR NOTE ID

The system will auto-populate this field with the TLR Note ID of the TLR Note if one was previously selected. If this field is not prepopulated, the user will be required to look-up the TLR Note.

Validations:

- Mandatory Field
- Will auto-populate with the TLR Note number. If this field is not prepopulated, the user will be required to look-up the TLR Note.
- Once Loan Source data is saved, this field allows the users to easily navigate back to the associated TLR Note via the "TLR Note" field hyperlink.

Alphanumeric

Originator Transaction ID Transaction Mandatory Info (Column B)

Assign a unique Originator Transaction ID to track Financial Note.

Validations:

- Mandatory Field
- Each Originator Transaction ID must be **unique** to each financial note. Duplicate Originator Transaction ID's will cause errors in the file.
- Allocatees **MUST** use the same Originator Transaction ID for each reporting period.
- Originator Transaction ID's can not contain any special characters such as, but not limited to, commas and exclamation points.

Response must be text - up to 20 characters

Revolving Loan (Column C)

Report if the Disbursement is made to a revolving loan or loan fund.

Validations:

- Optional field
- Checkbox for the user to mark when a loan is revolving.

Checkbox

Record Type of New Record (Column D)

Choose one of the pre-defined values below and indicate whether the Loan Source record type being reported is a QEI, RQI, or Other.

Validations:

Mandatory Field

Please select one of the following:

1. QEI	QEI
2. RQI	RQI
3. Other	Other
Picklist Selection	

Disbursement Date (Column E)

Report the Disbursement date.

Validations:

• Mandatory Field

Format of mm/dd/yyyy

QEI Name (Column F)

Report the QEI that the Loan Source is associated with.

Validations:

- Conditionally required: If "QEI" was selected as the disbursement type
- QEI Identifier should be in the following format: QEI12345678 ("QEI" followed by eight numbers).

Lookup Field to QEIs

AMIS Number (Column G) Report the Allocation if record type is RQI. Validations: Conditionally required based on the record type Lookup Field to AMIS Number on the Allocation object

New Loan Source and Disbursements: 1. QEI			
formation			
Scorecard		*TLR Note	
Search NMCS Scorecards	Q	U TLRN-00036758	×
Revolving Loan 🕚		Last Certified Fiscal Year	
* Disbursement Date 🚯		Last Certified Date	
	曲		曲
ource Information		1	
* QEI 🚯		QEI Amount	
Search QEIs	Q		
*Source Amount ()		Cumulative Total Source Amounts for QEI	

Note: Click on the search icon to search for the QEI the Loan Source record is associated with.

New Loan Source and Disbursements: 2. RQI				
Information				
Scorecard	Search NMCS Scorecards	Q	* Disbursement () Date	ä
*TLR Note 🚯	U TLRN-00034765	×	Last Certified Fiscal Year	
Revolving Loan 🕕			Last Certified Date	i
Source Information				
* Allocation 🚯	Search Allocations	٩		
* Source Amount 🚯				

Note: Click on the search icon to search for the Allocation the Loan Source record is associated with.

Source Amount (Column H)

For each Loan Source, report the QEI that sourced (funded) the disbursement, or if "RQI" is selected, report the allocation that contains the RQI that sourced (funded) the disbursement. The Source Amount represents the portion of the QEI used to fund the associated disbursements.

Validations:

- Mandatory Field
- Reported QEIs must be a valid QEI for the Allocatee in the Allocation and QEI Tracking module in AMIS.
- Reported Allocations containing the RQI must be a valid Allocation for the Allocatee Allocation and QEI Tracking module in AMIS.
- The sum of Source Amounts cannot exceed the Original Loan/Investment Amount.
- The Sum of Source Amounts for QEI Loan Source should not exceed the Total QEI Amount on the QEI Record.
- The Sum of Source Amounts for RQI Loan Source should not exceed the Total RQI Amount on the RQI Record.

Response Must Be Numeric